SHIRE OF JERRAMUNGUP



MINUTES COUNCIL ORDINARY MEETING 19th OCTOBER 2016

	ORDINARY MINUTES – 19 th OCTOBER 2016	
	<u>INDEX</u>	
ITEM	DETAILS	PAGE
		1
1	Declaration of Opening / Announcement of Visitors	3
2	Record of Attendance	3
3	Apologies	3
4	Leave of Absence Previously Approved	3
5	Public Question Time	3
6	Applications for Leave of Absence	3
7	Petitions / Deputations / Presentations	3
8	Declarations of Financial Interest	3
9	Confirmation of Minutes	4
WORKS	Lw 1 5	Ι ο
10.1.1	Works Report	6
FINANCE	<u> </u>	
10.2.1	Accounts Payable – September 2016	10
10.2.2	Monthly Financial Report – September 2016	32
10.2.3	20 Coral Sea Road, Jerramungup	57
		1
HEATH B	BUILDING & TOWN PLANNING	
ADMIN		
	Rates Write-Off - Lot E70/03747, Lot E70/03748 and Lot	
10.4.1	E70/03749	61
10.4.2	Sale of Property for Outstanding Rates - Lot 784 Freeman Drive, Bremer Bay	65
10.4.3	Jerramungup Bushfire Advisory Committee Meeting Minutes	72
10.4.4	Bremer Bay Community Development Committee Meeting Minutes	74
10.4.5	Council Committees	75
		1
11	Councillor Reports	86
12	New Business of an Urgent Nature	86
13	Next Meeting	87
14	Closure	87

SHIRE OF JERRAMUNGUP

ORDINARY MEETING OF COUNCIL HELD IN THE COUNCIL CHAMBERS, JERRAMUNGUP ON WEDNESDAY 19th OCTOBER 2016, COMMENCING AT 8:34AM.

1. <u>DECLARATION OF OPENING / ANNOUNCEMENT OF VISITORS</u>

The President declared the meeting open at 8:34am

2. RECORD OF ATTENDANCE

Cr R Lester President

Cr J Iffla Deputy President

Cr W Bailey Member
Cr C Daniel Member
Cr J Leenhouwers Member
Cr R Parsons Member

Mr B Bailey Chief Executive Officer

Mrs C Solomon Deputy Chief Executive Officer

Mr M Flett Manager of Works
Mr C Pursey Planning Officer
Miss E Hyde Executive Assistant

3. APOLOGIES

Cr B Trevaskis Member

4. <u>LEAVE OF ABSENCE PREVI</u>OUSLY APPROVED

Nil

5. PUBLIC QUESTION TIME

Nil

6. <u>APPLICATIONS FOR LEAVE OF ABSENCE</u>

Nil

7. PETITIONS / DEPUTATIONS / PRESENTATIONS

Nil

8. DECLARATIONS OF FINANCIAL INTEREST

Nil


9. CONFIRMATION OF MINUTES

9.1 Ordinary Council Meeting held 21st September 2016

OC161001 Moved Cr Daniel / Seconded Cr Bailey

That the Minutes of the Ordinary Meeting of Council held 21st September 2016 be confirmed.

Carried 6-0



SUBMISSION TO: Works AGENDA REFERENCE: 10.1.1

SUBJECT: Works Report

LOCATION/ADDRESS: Shire of Jerramungup

NAME OF APPLICANT: N/A

FILE REFERENCE:

AUTHOR: Murray Flett

DISCLOSURE OF ANY INTEREST: Nil

DATE OF REPORT: 10th October 2016

ATTACHMENT

Attachment 10.1.1(a) – Jerramungup, Bremer Bay & rural road maintenance report Attachment 10.1.1(b) – Road construction program schedule

ROAD CONSTRUCTION

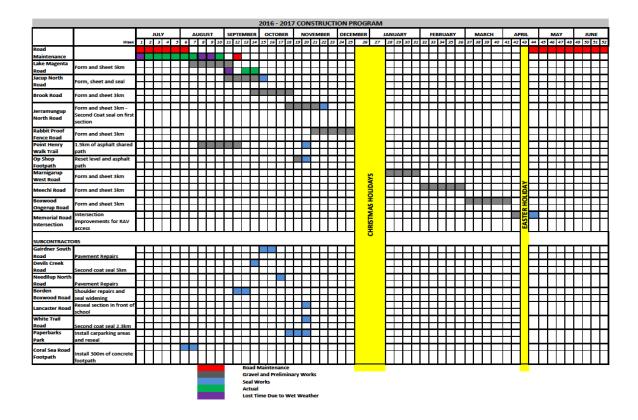
The Construction crew continued to gravel sheet clay sections of bus routes on roads in the eastern section of the shire. These works will continue in the winter periods over the next few years until all clay sections on these routes have been sheeted. This has delivered a substantial benefit for the greater community, not to mention the safety benefits, with works distributed over many roads.

Gravel sheeting has commenced on Lake Magenta Road and these works are progressing well.

The inclement weather eased during September with only one week being lost as a result of the wet conditions. Some gravel pits are under water as a result of the wet weather and the material will be too wet to use for some months. These rain events are still impacting access to the network with some roads being closed due to either rain events, flooding or erosion damage.

Recent focus is still on obtaining appropriate approvals to undertake future works which can be quite challenging given the extent of surveys and information gathering required to obtain approvals to current standards.

Refer below for the completed 2016 / 2017 construction program;



ROAD MAINTENANCE

The roadside spraying program has been hampered by the wet weather throughout September and as a result there will be a substantial weed infestation because of the rains. The spray program will pick up again as the weather improves.

Routine Maintenance grading and gravel patching has been undertaken on bus routes and the more severely damaged roads as a result of the rain which is proving a huge task. I would like to make special mention of Anthony Wisewould and Geoff Wellstead in their efforts in maintaining our roads in a safe condition for motorists which has been challenging to say the least given the wet conditions.

The crew are still focused on clearing of back-slopes especially on bends and intersections to improve sight distances for the road user.

TOWN SERVICES

The town services team has also been hampered by the persistent rains and it will take some time to get on top of all the required works around both Bremer Bay and Jerramungup town sites. There are a significant number of potholes in both the Jerramungup and Bremer Bay town sites and across all our sealed roads which will be addressed as conditions dry out and your patience has been appreciated. The team will also been focusing on the winter weed infestations as a result of the recent rains. They are also undertaking maintenance of the parks and gardens in Jerramungup and Bremer Bay.

STATUTORY REQUIREMENTS

Nil

STRATEGIC IMPLICATIONS

This item relates to the following component from the Shire of Jerramungup Community Plan 2016 - 2026;

Aspiration 3.4: To lobby, advocate for and deliver a first class transport and telecommunications network.

FINANCIAL IMPLICATIONS

Nil

POLICY IMPLICATIONS

Nil

WORKFORCE IMPLICATIONS

This report provides an overview of the outside workforce operations for the month.

VOTING REQUIREMENTS

Simple Majority

COMMENTS

Nil

RECOMMENDATION

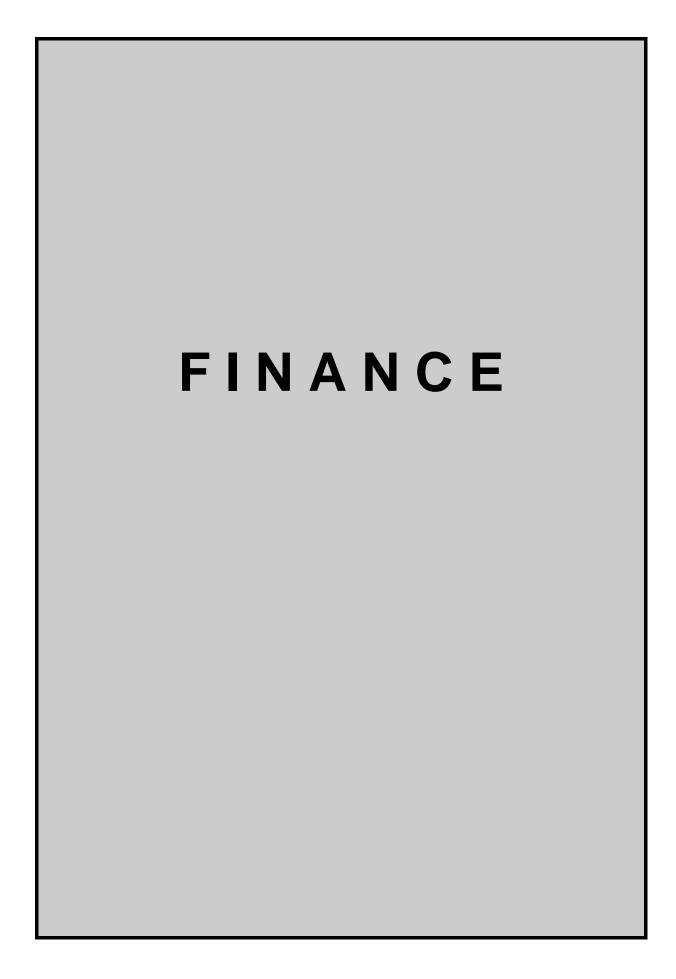
That Council adopt the September works report.

OC161002 Moved Cr Leenhouwers / Seconded Cr Bailey

That Council adopt the September works report.

Carried 6-0

Mr Flett left the meeting at 8:49am



SUBMISSION TO: Finance AGENDA REFERENCE: 10.2.1

SUBJECT: Accounts Payable LOCATION/ADDRESS: Shire of Jerramungup

NAME OF APPLICANT:

AUTHOR: Kiara Leeson

DISCLOSURE OF ANY INTEREST: Nil

DATE OF REPORT: 4th October 2016

ATTACHMENT

Attachment 10.2.1 - List of Accounts Paid to 30th September 2016

BACKGROUND

FUND	VOUCHERS	AMOUNTS
Municipal Account		
Last Cheque Used	28048	
	EFT 12440 – 12440 EFT 12442 – 12551 Cheque 28049 – 28055 Direct Deposit	\$ 148,500.00 \$ 366, 840.81 \$ 22,882.41 \$ 24,784.10
Municipal Account Total		\$563,007.32
Trust Account		
	EFT 12441 – 12441	\$ 71,276.92
Trust Account Total		\$71,276.92
Grand Total		<u>\$634,284.24</u>

<u>CERTIFICATE</u>

This schedule of accounts as presented, which was submitted to each member of the Council, has been checked and is fully supported by vouchers and invoices which are submitted herewith and which have been duly certified as to the receipt of goods and the rendition of services and as to prices computation, and costings and the amounts shown have been paid.

VOT	ING	REQ	UIRE	MEN	NTS
-----	-----	-----	-------------	-----	-----

Simple Majority

RECOMMENDATION

That the schedule of direct debits and accounts payable, totalling \$634,284.24 submitted to the Full Council on 19th October 2016 be endorsed.

	<u>SIGNATURES</u>
Author	Chief Executive Officer
OC161003 Moved	d Cr Parsons / Seconded Cr Iffla
That the schedule of direct d submitted to the Full Council	ebits and accounts payable, totalling \$634,284.24 on 19 th October 2016 be endorsed.
	SIGNATURES
Andbon	Object Francisco Office
Author	Chief Executive Officer
	Carried 6-0

Date: 0	04/10/2016 8:26:12AM		Shire of Jerramung up Accounts Payable Report	USER: KIAI PAGE: 1	KIARA LEESON 1	N.
Cheque /EFT No	Date	Name	In wice Description	Bank INV Code Amount		Amount
EFT12440	01/09/2016	JCB CONSTRUCTION EQUIPMENT	JCB BACK HOE 3CX CLASSIC APC PC0336	1	148	148,500.00
INV P2403	17/08/2016	AUSTRALIA AUSTRALIA	JCB BACK HOE 3CX CLASSIC APC PC0336	148,500.00	8	
EFT12441	01/09/2016	SHIRE OF KENT	80% OF NYABING TRANSFER FACILITY WASTE MANAGEMENT PROJECT EXPENDITURE (LESS 20% OF MODEVE AND OVER A COURT	64	71,	11,276.92
INV RCT21	INV RCT21.0@1,09/2016	SHIRE OF KENT	WORKS APPROVAL COSTS) MANAGEMENT PROJECT EXPENDITURE (LESS 20% OF WORKS APPROVAL COSTS)	71,276.92	25	
EFT12442	01/09/2016	HANSON CONSTRUCTION MATERIALS PTY	A OGREGATE TO SEAL DEVILS CREEK ROAD	1	13,	13,049.96
INV 700125	INV 7001254325/08/2016	HANSON CONSTRUCTION MATERIALS PLY LTD	A GOREGATE TO SEAL DEVILS CREEK ROAD	13,049.96	8	
EFT12443	01/09/2016	ISWEEP TO WN & COUNTRY	SWEEPING OF TOWNS - BREMER BAY & JERRAMUNGUP	1	61	2,970.00
INV 000023	INV 0000232415/08/2016	ISWEEP TOWN & COUNTRY	SWEEPING OF TOWNS - BREMER BAY & JERRAMUNGUP	2,970.00	8	
EFT12444	01/09/2016	BREMER BAY TYRE & MECHANICAL	JP008 - REPLACE 8 DRIVE TYRES	1	\$	5,405.33
860000 ANI	INV 000098 6522/08/2016	BREMER BAY TYRE & MECHANICAL	JP0016 - REPLACE TWO TY RES	462.00	00	
060000 ANI	INV 0000904512/01/2016	BREMER BAY TYRE & MECHANICAL	JP0011 - TYRE REPAIR AND NEW ORING	152	152.00	
INV 000098	INV 0000987022/08/2016	BREMER BAY TYRE & MECHANICAL	JP0621 - REPLACE HEADLIGHT WARNING ALARMAND FIX FAULTY ROOF MOUNTED FLASHING LIGHTS	165.00	00	
NV 000098	INV 0000983812/08/2016	BREMER BAY TYRE & MECHANICAL	JPOOS - REPLACE 8 DRIVE TYRES	4,290.00	8	
INV 000098	INV 0000986119/08/2016	BREMER BAY TYRE & MECHANICAL	JP 0014 - 41,713 KM SERVICE	336.33	33	
EFT12445	01/09/2016	LARRY'S CONTRACTING	CART GRAVEL JACUP NORTH ROAD & CART BLUE METAL DEVILS CREEK ROAD JAGE 2548	1	96	8,778.00
INV 2007	26/08/2016	LARRY'S CONTRACTING	CART GRAVEL ACUP NORTH ROAD & CART BLUE METAL DEVILS CREEK ROAD - 1 68 - 2 68	8,778.00	00	
EFT12446	01/09/2016	DROP IN MECH	1 CPD 001- REPAIRS TO SEAT	1		320.79
INV INV-00	INV INV-008725/08/2016	DROP IN MECH	1 CPD 001 - REPAIRS TO SEAT	320	320.79	

Duoc. 0	8:26:12AM		Shire of Jerramung up Accounts Payable Report	USER: KL	KIARA LEESON 2	z
Cheque /EFT No	D≰e	Name	In voice Description	Bank INV Code Amount		Amount
EFT12447 INV 1005413	EFT12447 01/09/2016 INV 1005413930/08/2016	HASSELL DISTRICT TRADERS HASSELL DISTRICT TRADERS	ANTENNA 6.5 DBI BLACK WHIP W/SPRING ANTENNA 6.5 DBI BLACK WHIP W/SPRING	_	110.00	110.00
EFT12448 INV 172285 INV 172024	EFT12448 01/09/2016 INV 172285 31/08/2016 INV 172024 23/08/2016	JASON SIGNMAKERS JASON SIGNMAKERS JASON SIGNMAKERS	MMS-ADV-38 Roadwork Ahead, MMS-ADV-34 Road Plant Ahand, MMS-ADV-19 Next 10 Km & Multi Mersage Fiannes MMS-ADV-38 Roadwork Ahead, MMS-ADV-34 Road Plant Ahand, MMS-ADV-19 Next 10 Km & Multi Mersage Fiannes SPRA YING IN PROCRESS SIGN WITH A FRAME	2 ::	289.08	426.58
EFT12449 INV 000098; INV 000098; INV 000098;	EFT12449 01.09/2016 INV 0.00098.8829.08/2016 INV 0.00098.3422.08/2016 INV 0.00098.3422.08/2016	JERRAMUNGUP ELECTRICAL SERVICE JERRAMUNGUP ELECTRICAL SERVICE JERRAMUNGUP ELECTRICAL SERVICE	Iretall new circuit for kitchen (existing-faulty) at 4 Kokoda Road REPLACE DECODER AT 9 MONASH AVE FIX LIGHTING AT THE JERRAMUNGUP DEPOT Iretall new circuit for kitchen (existing-faulty) at 4 Kokoda Road	. A	330.00 60.50 424.19	814.69
EFT12450 INV 1257 EFT12451 INV 4793	01/09/2016 30/08/2016 01/09/2016	G FELESINA G FELESINA GRAMAX DELIVERIES GRAMAX DELIVERIES	MAN TIP AND BURY - 21/8 - 30/8 MAN TIP AND BURY - 21/8 - 30/8 CAT LOADER HIRE 11TH & 12TH AUGUST - STOCK PILE GRAVEL CATLOADER HIRE 11TH & 12TH AUGUST - STOCK PILE	941	1,980.00	550.00
EFT12452 INV 161665		ALBANY STATIONERS ALBANY STATIONERS	GRAVEL. Various stamps for building survey or Various stamps for building survey or			383.20
EFT12453 INV 1017245	EFT12453 01.08/2016 INV I017245 25.08/2016	EASTERN GREAT SOUTHERN PETROLEUM EASTERN GREAT SOUTHERN PETROLEUM	2600 LITRES DIESEL FUEL DELIVERED TO JAMP DEPOT- 2600 LITRES DIESEL FUEL DELIVERED TO JAMP DEPOT- 2500 LITRES DIESEL FUEL DELIVERED TO JAMP DEPOT- 250/2016 - LESS EARLY PA YMENT	2,90	2,929.21	2,929.21
EFT12454 INV 1017	01,09/2016	BREMER WELDING & FABRICATION SERVICE BREMER WELDING & FABRICATION SERVICE	HONESTY BOX FOR MILLERS POINT HONESTY BOX FOR MILLERS POINT	33	330.00	330.00

	04/10/2016		Shire of Jerramungup	USER	USER: KIARALEESON	NOS
Time	8:26:12AM		Accounts Payable Report	PAGE	en	
Cheque /EFI No	Date Date	Name	In voice Description	Bank Code	INV Amount	Amount
EFT12455	01/09/2016	S & A MARTIN SMASH REPA IRS	ROLLER OPERATOR 15/8 - 19/8 2016	-		1,155.00
INV INV-00	NV INV-001131,08/2016	S & A MARTIN SMASH REPARS	ROLLER OPERATOR 15/8 - 19/8 2016		1,155.00	
EFT12456	01/09/2016	DYNAMIC PRINT PLY LTD	30 X WASTE DISPOSAL INVOICE BOOKS - IN 50'S TRIBITION TO	1		614.00
INV 27788	25/08/2016	DYNAMIC PRINT PTY LTD	30 X WASTE DISPOSAL INVOICE BOOKS - IN 50'S TRIPLICATE		614.00	
EFT12457	01/09/2016	ALEX BURNS & CO	JP008 - REPLACE CLUTCH THRUST BEARING	1		3,425.35
INV 000210	NV 0002106323/03/2016	ALEX BURNS & CO	JP008 - REPLACE CLUTCH THRUST BEARING		3,425.35	
EFT12458	07/09/2016	WA TREASURY CORPORATION	Loan 260 mpsyment	1		30,726.10
INV 6.9.201	NV 6.9.2016 06.09/2016	WA TREASURY CORPORATION	Loan 260 repayment	***	30,726.10	
EFT12459	07/09/2016	CR JOANNE IFFLA	DEPUTY SHIRE PRESIDENT - COUNCILLOR ALLOWANCES 2016/2017 FINANCIAL YEAR	1		11,000.00
INV RCT20	NV RCT201605/09/2016	CR JOANNE IFFLA	DERLTY SHRE PRESIDENT - COUNCILOR ALLOWANCES 2016/2017 FINANCIAL YEAR		11,000.00	
EFT12460	07/09/2016	CR ROBERT EDWARD LESTER	SHIRE PRESIDENT - COUNCILLOR ALLOWANCES 2016/2017 FINANCTI VEA R	1		27,000.00
INV RCT20	INV RCT201605/09/2016	CR ROBERT EDWARD LESTER	SHIRE PRESIDENT -COUNCILLOR ALLOWANCES 2016/2017 FINANCIAL YEAR	44	27,000.00	
EFT12461	07/09/2016	CR REX PARSONS	COUNCILLOR ALLOWANGS 2016/2017 FINANCIAL YEAR	1		8,000.00
INV RCT20	NV RCT201605/09/2016	CR REX PARSONS	COUNCILLOR ALLOWANGES 2016/2017 FINANCIAL YEAR		8,000.00	
EFT12462	07/09/2016	CR CAROLYN DANIEL	COUNCILLOR ALLOWANCES 2016/2017 FINANCIAL YEAR	1		8,000.00
INV RCT20	NV RCT201605/09/2016	CR CAROLYN DANIEL	COUNCILLOR ALLOWANGS 2016/2017 FINANCIAL YEAR		8,000.00	
EFT12463	07/09/2016	DAVID EDWARDS	CHIEF BUSH FIRE CONTROL OFFICER ALLOWANCE	1		3,850.00
INV RCTO	NV RCTCBF05/09/2016	DAVID EDWARDS	CHEF BUSH FIRE CONTROL OFFICER ALLOWANCE 2016/17		3,850.00	
EFT12464	07/09/2016	OR JULIE LEENHOUWERS	COUNCILLOR ALLOWANCES 2016/2017 FINANCIAL YEAR	1		8,000.00

Date: Time:	04/10/2016 8:26:12AM		Shire of Jerramung up Accounts Payable Report	USER	KIARA LEESON	NO
Cheque /EFT No	T Date	Name	In writer Description	Bank Code	INV	Amount
INV RCT2	INV RCT201605/09/2016	OR JULIE LEENHOUWERS	COUNCILLOR ALLOWANGES 2016/2017 FINANCIAL YEAR		8,000.00	
EFT12465	07/09/2016	PORTER CONSULTING ENGINEERS	BREMER BAY TOWN CENTRE STAGE 2 - completion of	1		4,400.00
INV 00016	INV 0001653606,09/2016	PORTER CONSULTING ENGINEERS	occaneo oceago ready for tonoar BREMER BAY TOWN CENTRE STAGE 2 - completion of detailed design ready for tender		4,400.00	
EFT12466	07/09/2016	PERFECT COMPUTER SOLUTIONS PTY LTD	ADMINISTRATION COMPUTER SOFTWARE SUPPORT-	1		425.00
INV 21682	06,09/2016	PERFECT COMPUTER SOLUTIONS PTY LTD	ADMINISTRATION COMPUTER SOFTWARE SUPPORT - 228-298/2016		425.00	
EFT12467	07/09/2016	FIRST HEALTH SERVICES	SERVICE FEE FOR SEPTEMBER 2016, PURSUANT TO CLAUSE 5.1 OF THE BSA WITH RESPECT TO THE DATA NATUR MEDICAL CENTRE	_		13,845.57
INV 00007	INV 000078 5506/09/2016	FIRST HEALTH SERVICES	JERRAMUNGUP MEDICAL CENTRE CLAUSE 5.1 OF THE BSA WITH RESPECT TO JERRAMUNGUP MEDICAL CENTRE	-	13,845.57	
EFT12468	07/09/2016	FOUNDATION ELECTRICAL PTY LTD	V ACUUM SKIRT & POSTAGE	1		129.03
INV INV-2	NV INV-282706/09/2016	FOUNDATION ELECTRICAL PTY LTD	VACUUM SKIRT & POSTAGE		129.03	
EFT12469	07,09/2016	DROPINMECH	1CPD 001-MAKE NEW BRACKET, INSTALL AND REGAS AR CON AND FIT SECOND HAND SEAT AND RUN AIR I.NES FROM COMPRESSOR	_		1,687.83
INV INV-0	INV INV-009001/09/2016	DROP IN MECH	1 CPD 001- MAKE NEW BRACKET, INSTALL AND REGAS A IR CON AND FIT SECOND HAND SEAT AND RUN AIR I NEIS FROM COMPRESSOR		1,115.83	
INV INV-0	INV INV-009101/09/2016	DROP IN MECH	Brooms Grader Roller - CUT TOW HITCH OFF RIPPERS AND FIT 3 NEW "U" HOOKS TO RUBBER TYRED ROLL ER FRAME ON BACK OF RUPPERS		272.00	
EFT12470	07/08/2016	AUSTRALIA POST	BULK MONTHLY POSTAGE FOR THE MONTH OF AUGUST 2016	_		311.15
INV 10056	INV 1005633303,09/2016	AUSTRALIA POST	BULK MONTHLY POSTA GE FOR THE MONTH OF AUGUST 2016		311.15	
EFT12471	07/09/2016	HASSELL DISTRICT TRADERS	JP009 - Antonna 6.5 DBI black whip wispring & uniden antenna commetor	1		148.85

Date: Time:	04/10/2016 8:26:12AM		Shire of Jerramung up Accounts Payable Report	USER	KIARA LEESON 5	NO
Cheque /EFT No	FT Date	Name	In wice Description	Bank Code	INV Amount	Amount
INV 1005	INV 1005416301/09/2016	HASSELL DISTRICT TRADERS	METALSHIELD SPRAYPAK COLD GALV PRIMER & GOD DEN VEH FOW		35.00	
INV 1005	INV 1005416601/09/2016	HASSELL DISTRICT TRADERS	OOLDEN TELLOW JP009 - Antenna 6.5 DBI black whip wispring & uniden antenna connector		113.85	
EFT12472	07/09/2016	T & CSUPPLIES	screws, cutting discs and treated pine screws			79.32
INV 1028	NV 1028521107/09/2016	T & CSUPPLIES	screws, outling discs and treated pine screws		79.32	
EFT12473	07/09/2016	BREMER BAY COMMUNITY RESOURCE CENTRE	AUGUST CLEANING HALL 15FRS, CRC 11FRS & LIBRARY 14FRS			1,200.00
INV 0000	INV 0000997301/09/2016	BREMER BAY COMMUNITY RESOURCE CENTRE	A UGUST CLEANING HALL 15HRS, CRC 11HRS & LIBRARY 14HRS		1,200.00	
EFT12474	07/09/2016	EASTERN GREAT SOUTHERN PETROLEUM	2700 LITRES DIESEL FUEL DELIVERED TO JARP DEPOT			3,057.91
INV 101 72	INV 1017246 01.08/2016	EASTERN GREAT SOUTHERN PETROLEUM	2700 LITRES DIESEL FUEL DELIVERED TO JMP DEPOT 1/9/2016 - less early payment		3,057.91	
EFT12475	07/09/2016	BUILDING COMMISSION - DEPARTMENT OF COMMISCE	BUILDING SERVICE LEVY FEE - AUGUST 2016 - LESS COLLECTION PEE			409.70
INV AUG	NV AUGUST02/09/2016	BUILD ING COMMISSION - DEPARTMENT OF COMMERCE	BUILDING SERVICE LEVY FEE - AUGUST 2016 - LESS COLLECTION FEE		409.70	
EFT12476	07/09/2016	WARREN BLACKWOOD WASTE	6 x 204L Green Birs - Millers Point			594.00
INV 0000	INV 000043 7706,09/2016	WARREN BLACKWOOD WASTE	6 x 204L Green Birs - Millers Point		294.00	
EFT12477	07/09/2016	OR BRUCE TREVASKIS	COUNCILLOR ALLOWANCES 2016/2017 FINANCIAL YEAR			8,000.00
INVRCT	NV RCT201605/09/2016	OR BRUCE TREVASKIS	COUNCILLOR ALLOWANGES 2016/2017 FINANCIAL YEAR		8,000.00	
EFT12478	07/09/2016	ALEX BURNS & CO	JP008 - 140,183 km SERVICE AND REPLACE TURBO TMER			1,508.39
INV 0002	INV 0002163505/09/2016	ALEX BURNS & CO	JP008 - 140,183 km SERVICE AND REPLACE TURBO TIMER		1,508.39	
EFT12479	07/09/2016	HANSON CONSTRUCTION MATERIALS PLY LTD	A GGREGATE TO SEAL DEVILS CREEK ROAD			3,697.21
INV 7002	INV 7002609931/08/2016	HANSON CONSTRUCTION MATERIALS PTY LTD	A OGREGATE TO SEAL DEVILS CREEK ROAD		3,697.21	

Date: Time:	04/102016 8:26:12AM		Shire of Jerramungup Accounts Payable Report	USER	KIARA LEESON 6	NOS
Cheque /EFI No	T Date	Name	In voice Description	Bank Code	INV	Amount
EFT12480	07/09/2016	GOIN HARD CONCRETE	2 CUBES OF CONCRETE - MILLERS POINT	_		792.00
INV 252	24/08/2016	GOIN HARD CONCRETE	2 CUBES OF CONCRETE - MILLERS POINT		792.00	
EFT12481	07/09/2016	BREMER PRODUCE	CONTRACT CLEANING SERVICES BREMER BAY- AUGUST 2016	_		14,401.00
INV 56	31/08/2016	BREMER PRODUCE	CONTRACT CLEANING SERVICES BREMER BAY - A UGUST 2016	1	14,401.00	
EFT12482	07/08/2016	BREMER BAY TYRE & MECHANICAL	1DFU 088 - BOXWOOD HILL FIRE TRUCK - 97,266 km	1		3,338.23
INV 00009	INV 0000984616/08/2016	BREMER BAY TYRE & MECHANICAL	1 DZD 912 - GAIRD NER FIRE TRUCK - 4,284KM SERVICE		1,600.78	
INV 00009	INV 0000989226,08/2016	BREMER BAY TYRE & MECHANICAL	1DPU 098 - BOXWOOD HILL FIRE TRUCK - 97,266 km Service		1,737.45	
EFT12483	07/09/2016	CS LEGAL	Dát Recovery - A1601914, A100621, A100501, A134569, A100727 A11607 A 10625, A100716, A21010 A10065	1		3,210.03
INV 01876	INV 018769 29,08/2016	CS LEGAL	Debt Recovery - A1601914, A100621, A100501, A134569, A1602227, A11697, A 10845, A100316, A21010, A10966		3,210.03	
EFT12484	07/09/2016	CLASSIC FUNDING GROUP	LEASING COSTS ASSOCIATED WITH KAMINOLTA C554E COPITE - SEPTEMBER 2016	1		1,477.90
INV 027029	9 29/08/2016	CLASSIC FUNDING GROUP	LEASING COSTS ASSOCIATED WITH KMINOLTA C554E COPIER - SEPTEMBER 2016		1,477.90	
EFT12485	07/08/2016	PERFECT COMPUTER SOLUTIONS PTY LTD	UPGRADE SYNERGY FROM 381 & 623 IMP AND FLAY ACCOUNT, WORK ON FILE SIZING & CLEAN UP UNWANTED FILES	1		425.00
INV 21398	06/05/2016	PERFECT COMPUTER SOLUTIONS PTY LTD	UPGRADE SYNERGY FROM 381 & 623 IMP AND FLAY ACCOUNT, WORK ON FILE SIZING & CLEAN UP UNWANTED FILES		425.00	
EFT12486	07/09/2016	OCEANSIDE PLUMBING AND GAS	4 DERRICK STREET - REMOVE OLD LEAKING WATER PIPE IN CEIT ING AND REPLACE WITH NEW COPIER	-		420.46
INV 00000	INV 0000020630/08/2016	OCE ANSIDE PLUMBING AND GAS	BREMER BAY HALL - FIND GAS LEAK AND REPLACE GAS PIGTALL ON BYTTLE		115.50	
INV 00000	INV 0000020030/08/2016	OCEANSIDE PLUMBING AND GAS	4 DERRICK STREET - REMOVE OLD LEAKING WATER PIPE IN CEILING AND REPLACE WITH NEW COPPER		207.16	
INV 00000	INV 0000020103/08/2016	OCE ANSIDE PLUMBING AND GAS	INSTALL NEW DISHWASHER IN ADMIN KITCHEN		97.80	

Date: 04 Time: 8	04/10/2016 8:26:12AM		Shire of Jerramungup Accounts Payable Report	USER	KIARA LEESON 7	NO
Cheque /EFT No	D⊯e	Name	In voice Description	Bank	INV	Amount
EFT12487	07/09/2016	GREAT SOUTHERN DEVELOPMENT	SEGRA 2016 SPONSO RSHIP	1		550.00
INV 3220046	INV 3 220046 29/08/2016	GREAT SOUTHERN DEVELOPMENT COMMISSION	SEGRA 2016 SPONSORSHIP		550.00	
EFT12488	07/09/2016	LANDGATE	GROSS RENTAL VALUATIONS CHARGEABLE SCHEDULE NO-CONTRE LECTION C. 12/08/2016	-		119.95
INV 323662-	INV 323662-1 09/08/2016	LANDGATE	MUNIC TENEMENTS CHARGABLE - SCHEDULE NO. MONTA TENEMENTS CHARGABLE - SCHEDULE NO.		37.90	
INV 3 23625-	INV 3 23625-1 (18/08/2016	LANDGATE	GROSS RENTAL VALUATIONS CHARGEABLE SCHEDULE NO. G20168 167/2016 - 12/08/2016		82.05	
EFT12489	07/09/2016	CLASSIC CABINETRY	SUPPLY LABOUR & MATERIALS TO FIT WINDOW NORMALIST TO TO TO OTHER SETA	1		467.78
INV 0001345	INV 0001345427/05/2016	CLASSIC CABINETRY	NOGENERAL STORY OF STATEMENT TO FIT WINDOW NOGENEY LIBERT TO TO OTHER STEAM NOGENEY TO TO OTHER STEAM		429.00	
INV 0001353	INV 0001353530/08/2016	CLASSIC CABINETRY	7 x Virtage bronze door handles		38.78	
EFT12490	07/09/2016	WESTERBERG PANEL BEATERS	Insurance Excess - JP0014 - Claim 2424896	1		200.00
INV 66305	25/08/2016	WESTERBERG PANEL BEATERS	Insurance Excess - JP0014 - Claim 2424896		200.00	
EFT12491	07/09/2016	ALLAN CAMPBELL & CO	FREIGHT CHARGES PROM BREMER BAY TO IEDB AMTINGTO BAND BETTIEN. AITCRIST 2015	1		110.00
INV AUGUS	INV AUGUST31,08/2016	ALLAN CAMPBELL & CO	FREIGHT CHARGES FROM BREMER BAY TO JERRAMUNGUP AND RETURN - AUGUST 2016		110.00	
EFT12492	07/09/2016	IGA JERRAMUNGUP	GOOD PURCHASED FOR THE MONTH OF AUGUST 2016	1		2,037.20
INV 029256	INV 029256 31/08/2016	IGA JERRAMUNGUP	SUPPLY 1 X DISHWASHER FOR SHIRE ADMIN KITCHEN		299.00	
INV AUGUS	INV AUGUST31/08/2016	IGA JERRAMUNGUP	GOOD PURCHASED FOR THE MONTH OF AUGUST 2016		1,438.20	
EFT12493	07/09/2016	BREMER BAY COMMUNITY RESOURCE CENTRE	BUDGET REQUEST - PAINTING OF BREMR HALL AS IER 2016-2017 BUDGET	-		6,253.00
INV 0000980	INV 0000980810/08/2016	BREMER BAY COMMUNITY RESOURCE CENTRE	BUDGET REQUEST - PAINTING OF BREMRHALL AS PER 2016-2017 BUDGET		6,253.00	
EFT12494	07/09/2016	BREMER BAY EARTHMOVING CONTRACTORS	AS PER QUOTE MITIGATION WORKS FOR POINT HENRY	1	•	\$,995.00

Date: 0	8:26:12AM		Shire of Jerramung up Accounts Payable Report	DAGE	KIARA LEESON 8	NOS
Cheque /EFT No	Date	Name	In voice Description	Bank Code	INV Amount	Amount
INV 1495	28/08/2016	BREMER BAY EARTHMOVING CONTRACTORS	AS PER QUOTE MITIGATION WORKS FOR POINT HENRY		5,995.00	
EFT12495	07/09/2016	TOBRUK TRADERS	JP 0085 - diesel fuel for the month of august	1		1,381.90
INV 27173	31,08/2016	TOBRUK TRADERS	JP 0085 - diesel fuel for the month of august		476.43	
INV 27172	31/08/2016	TOBRUK TRADERS	JP00 - diesel find purchased for the month on August 2016		359.22	
INV 27099	30/08/2016	TOBRUK TRADERS	5 rams of yellow paper		67.50	
INV 27099	30/08/2016	TOBRUK TRADERS	catering for 12 people, august ordinary council meeting lunch		210.00	
INV 27099	30/08/2016	TOBRUK TRADERS	STATIONARY ITEMS 29/8/2016		268.75	
EFT12496	07/09/2016	EASTERN GREAT SOUTHERN PETROLEUM	RETAIL CUSTOMER FUEL CARDS - FUEL PURCHASED FOR THE MONTH OF AUGUST 2016	_		3,575.84
INV IS1412	NV IS14124 10/08/2016	EASTERN GREAT SOUTHERN PETROLEUM	20 LITERS GREASE FOR MACHINE MAINTEN ANCE		278.34	
INV IS14190	INV IS14190 18/08/2016	EASTERN GREAT SOUTHERN PETROLEUM	JP0021 - distributor card		2.75	
INV AUGU	NV AUGUST31,08/2016	EASTERN GREAT SOUTHERN PETROLEUM	RETAIL CUSTOMER FUEL CARDS - FUEL PURCHASED FOR THE MONTH OF AUGUST 2016		3,294.75	
EFT12497	07/09/2016	WARREN BLACKWOOD WASTE	WASTE PICKUP FOR THE MONTH OF AUGUST 2016	1		12,429.28
INV 000005	INV 0000059131/08/2016	WARREN BLACKWOOD WASTE	HOOK-LIFT WASE & RECYCLING BIN PICK-LIPS FOR A MARIET 2016		880.48	
INV 000005	INV 0000059231/08/2016	WARREN BLACKWOOD WASTE	EXTRA MCK-UPS FOR THE MONTH OF AUGUST 2016		242.86	
INV 000005	INV 000005 8931 /08/2016	WARREN BLACKWOOD WASTE	WASTE PICKUP FOR THE MONTH OF AUGUST 2016		6,130.70	
INV 000005	INV 0000059031/08/2016	WARREN BLACKWOOD WASTE	RECYCLING PICKUP FOR THE MONTH OF AUGUST 2016		5,175.24	
EFT12498	07/09/2016	TOLL IPEC	FREIGHT - AIRPORT LIGHTING & BEST OFFICE	1		9636
INV 0246	19/08/2016	TOLL IPEC	FREIGHT - AIRPORT LIGHTING & BEST OFFICE		72.96	
INV 0247	26/08/2016	TOLL IPEC	FREIGHT - WASTE INVOICE BOOKS		24.00	
EFT12499	07/09/2016	ALBANY SIGNS	FISHERIES BEACH DANGER SIGN EROSION / COLLAPSE	-		00:66
INV 13621	30/08/2016	ALBANY SIGNS	FISHERIES BEACH DANGER SIGN EROSION / COLLAPSE		00'66	

Date: 0	04/10/2016 8:26:12AM		Shire of Jerramung up Accounts Payable Report	DAGE	USER: KIARALEESON PAGE: 9	NO
Cheque /EFT No	D≰e	Name	In voice Description	Bank Code	INV	Amount
EFT12500	08/09/2016	CHILD SUPPORT	Payroll deductions	_		166.89
INV DEDU	NV DEDUCT07/09/2016	CHILD SUPPORT	Payroll deductions		166.89	
EFT12501	19/09/2016	HANSON CONSTRUCTION MATERIALS PLY	A GGREGATE TO SEAL DEVILS CREEK ROAD	_		5,528.05
INV 700306	DNV 7003065001,09/2016	HANSON CONSTRUCTION MATERIALS PLY LID	A GGREGATE TO SEAL DEVILS CREEK ROAD		3,655.41	
INV 700351	INV 7003517103/09/2016	HANSON CONSTRUCTION MATERIALS PTY LTD	A GGREGATE TO SEAL DEVILS OREEK ROAD		1,872.64	
EFT12502	19/08/2016	LINCOLNS ACCOUNTANTS & BUSINESS ADVISERS	PROFESSIONAL SERVICES - AUDÍT OF GRANT A QUITTALS	1		4,950.00
INV 9481	12,09/2016	LINCOLNS ACCOUNTANTS & BUSINESS ADVISERS	PROFESSIONAL SERVICES - AUDÍF OF GRANT AQUITIALS		4,950.00	
EFT12503	19/09/2016	NATHAN KENDALL MCQUOID	TRAIL ALIONMENT SURVEY AND EP ECT EXEMPTION CONSIDERATION BREMER BAYPOINT HENRY TRAIL, STAGE 3	1		3,564.00
INV NMQO	INV NMQ01842.09/2016	NATHAN KENDALL MCQUOID	TRAIL ALIGNAENT SURVEY AND EP ECT EXEMPTION CONSIDERATION BREMER BAY/POINT HENRY TRAIL, STAGE 3		3,564.00	
EFT12504	19/08/2016	BRUCE PITTARD	ENGINEERING CERTIFICATION OF DRAWINGS FOR PROPOSED SHED AT 28 DERRICK ST. JERRAMINGUP	1		330.00
INV 12707	02/08/2016	BRUCE PITTARD	ENGINEERING CERTIFICATION OF DRAWINGS FOR PROPOSED SHED AT 28 DERRICK ST, JERRAMUNGUP		330.00	
EFT12505	19/09/2016	LUSH FIRE & PLANNING	AMENDMENTS 10,11 & 14	1		550.00
INV LFP061	06/09/2016	LUSH FIRE & PLANNING	AMENDMENTS 10,11 & 14		880.00	
EFT12506	19/08/2016	BREMER BAY RESORT	1 night accommodation for Scott Reitsema - City of Albany	1		198.50
INV 1177-1	INV 1177-19008/09/2016	BREMER BAY RESORT	1 night accommodation for Scott Reitserna - City of Albany		198.50	
EFT12507	19/09/2016	GFELESINA	MAN TIP & BURY RUBBISH 49, 69, 11/9, 13/9	1		2,706.00
INV 1258	13/09/2016	G FELESINA	MAN TIP & BURY RUBBISH 49, 69, 11/9, 13/9		2,706.00	

Date:	04/102016 8:26:12AM		Shire of Jerramung up Accounts Payable Report	DAGE	KIARA LEESON 10	Z.
Cheque /EFT No	7T D≇e	Name	In voice Dec ription	Bank Code	INV	Amount
EFT12508	19/09/2016	BREMER BAY COMMUNITY RESOURCE CENTRE	A UGUST PRINTING - B&W A 4 450, A3 12 - COLOUR A 4 789	_		202.70
INV 0000	INV 0000997401,09/2016	BREMER BAY COMMUNITY RESOURCE CENTRE	, A3 53 , A3 53		202.70	
EFT12509	19/09/2016	ASH-MON LAWN MOWING SERVICE	BREMER BAY TRANSFER STATION - 268 - 7/9 - 28 HRS @ 8.0/ HR	1		840.00
INV 0338	07/09/2016	ASH-MON LAWN MOWING SERVICE	BREMER BAY TRANSFERSTATION - 268 - 7/9 - 28 HRS @ \$30 / HR		840.00	
EFT12510	19/09/2016	ILUKA RESOURCES LIMITED	Rates refund for assessment A1605980 LOT E7004084 JERRAMUNGIP WA 6337	1		292.79
INV A160	INV A16059819/09/2016	ILUKA RESOURCES LIMITED	Rates refund for assessment A1605980 LOT E7004084 JERRAMUNGUP WA 6337		292.79	
EFT12511	21/09/2016	AUSTRALIAN TAXATION OFFICE	August 2016 BAS	1	6	9,875.00
INV CSAI	INV CSAUG 20/09/2016	AUSTRALIAN TAXATION OFFICE	August 2016 BAS		9,875.00	
EFT12512	22/09/2016	ZIFORM	Printing of 1500 x 6 page 2016/2017 Budget and Rates Brochure	1		1,166.00
INV 167289	9 23/08/2016	ZIIFORM	Printing of 1500 x 12 page 2016/2017 Fire Information Brochures		577.50	
INV 167290	23,08/2016	ZIPFORM	Printing of 1500 x 6 page 2016/2017 Budget and Rates Brochure		588.50	
EFT12513	22/09/2016	LANDGATE - ONLINE	ONLINE TRANSACTION SUMMARY AUGUST 2016 - 9 LAND ENOURIES	_		49.70
INV AUG	INV AUGUST31,08/2016	LANDGATE - ONLINE	ONLINE TRANSACTION SUMMARY AUGUST 2016 - 9 LAND ENQURUES		49.70	
EFT12514	22/09/2016	PORTER CONSULTING ENGINEERS	BREMER BAY TOWN CENTRE STAGE 2 - DETAILED DESIGN, TENDER AND CONSTRUCTION A DMINISTRATION	_	=	11,000.00
INV 00016	INV 0001643804/08/2016	PORTER CONSULTING ENGINEERS	BREMER BAY TOWN CENTRE STAGE 2 - DETAILED DESIGN, TENDER AND CONSTRUCTION ADMINISTRATION	1	11,000.00	
EFT12515	22,09/2016	CORE BUSINESS AUSTRALIA PTY LTD	JERRAMUNGUP SPORTS CLUB STRATEGIC PLANNING- CLAIM 3	1		1,496.00
INV INV-(INV INV-050730,08/2016	CORE BUSINESS AUSTRALIA PTY LTD	JERRAMUNGUP SPORTS CLUB STRATEGIC PLANNING - CLAIM 3		1,496.00	

Date: Time:	04/10/2016 8:26:12AM		Shire of Jerramung up Accounts Payable Report	USER: PAGE:	KIARA LEESON 11	NO
Cheque /EFT No	T Date	Name	In wice Description	Bank Code	INV Amount	Amount
EFT12516	22/09/2016	CHILD SUPPORT	Payroll deductions	1		166.89
INV DEDU	INV DEDUCT21/09/2016	CHILD SUPPORT	Payroll deductions		166.89	
EFT12517	27/09/2016	BREMER BAY LANDSCAPE	BREMER BAY LAWN MOWING 9/6 - 7/9/2016	1		710.00
INV 0916	13/09/2016	BREMER BAY LANDSCAPE	BREMER BAY LAWN MOWING 9/6 - 7/9/2016		710.00	
EFT12518	27/09/2016	ST JOHN AMBULANCE WESTERN AUSTRALIA LTD	PROVIDE FIRST AID - EL ZA BETH HYDE 19/8/2016	_		199.00
INV JE243	INV JE2436 06/09/2016	ST JOHN AMBULANCE WESTERN AUSTRALIA LTD	PROVIDE FIRST AID - ELIZA BETH HYDE 19/9/2016		199.00	
EFT12519	27/09/2016	PERFECT COMPUTER SOLUTIONS PTY LTD	COMPUTER SOFTWARE SUPPORT - WORKS & PLANNING	1		722.50
INV 21712	22/09/2016	PERFECT COMPUTER SOLUTIONS PTY LTD	COMPUTER SOFTWARE SUPPORT - WORKS & PLANNING		425.00	
INV 21696	08/09/2016	PERFECT COMPUTER SOLUTIONS PTY LTD	COMPUTER SOFTWARE SUPPORT - ADMIN & WORKS		297.50	
EFT12520	27/09/2016	CORE BUSINESS AUSTRALIA PTY LTD	Peer review and development of Corporate Business Plan	1		2,508.00
INV 28545	22/09/2016	CORE BUSINESS AUSTRALIA PTY LTD	Peer review and development of Corporate Business Flan		2,508.00	
EFT12521	27/09/2016	PRIORITY MEDICENTRE JERRAMUNGUP	PRE PLACEMENT MEDICAL REPORT - EMP 172	1		120.00
INV 2718S	INV 2718SM 14/09/2016	PRIORITY MEDICENTRE JERRAMUNGUP	PRE PLACEMENT MEDICAL REPORT - EMP 172		120.00	
EFT12522	27/09/2016	KINGS PLUMBING	inspect & film efficent lines @shire depot jerramungup & provide welten renort	1		1,435.50
INV 00007	INV 0000744313/09/2016	KINGS PLUMBING	inspect & film effuent lines @shire depot jerramungup & provide written report		1,435.50	
EFT12523	27/09/2016	DROPINMECH	JP099 - REPLACE TWO WAY AERIAL THROUGH HOOD LINING AND DASHBOARD	1		264.00
INV INV-0	INV INV-009408/09/2016	DROP IN MECH	JP009 - REPLACE TWO WAY AERIAL THROUGH HOOD LINING AND DASHBOARD		264.00	
EFT12524	27/09/2016	KATANNING GLASS SUPPLES	fabricate armodized windows lider - 830 x 330 high incl. flyscreen	1	00000	220.00
INV 00003.	INV 0000327709709/2016	KATANNING GLASS SUPPLIES	fabricate annodized windows lider - 850 x 350 high ind. flyscreen		220.00	

Date:	04/10/2016 8:26:12AM		Shire of Jerramung up Accounts Payable Report	USER: KU PAGE: 12	KIARA LEESON 12	No.
Cheque /EFI No	T Date	Name	In voice Description	Bank Code An	INV Amount	Amount
EFT12525 INV 00008	EFT12525 27/09/2016 INV 000098 9811,09/2016	JERRAMUNGUP ELECTRICAL SERVICE JERRAMUNGUP ELECTRICAL SERVICE	20 CORAL, SEA-SERVICE AIR CON , CORBECT AIR FLOW FAULT, MOUNT AIR CON UNIT TO WALL BRACKETS replace decoder @ unit a colling st	_	330.00	1,419.41
INV 00009	INV 000099 1911 /09/2016	JERRAMUNGUP ELECTRICAL SERVICE JERRAMUNGUP ELECTRICAL SERVICE	20 CORAL SEA-SERVICE AIR CON, CORRECT AIR FLOW FAULT, MOUNT AIR CON UNIT TO WALL BRACKETS 28 DERRICK, STREET-REPAIR FAULTWITH AIR/CON & SERVICE ALL FILTERS ETC.		16118	
EFT12526 INV 11042	EFT12526 27/09/2016 INV 110423 0916/09/2016	SOUTHERN TOOL & FASTENER CO SOUTHERN TOOL & FASTENER CO	2 X STHIL CHAINSAWS & ACCESSORIES 2 X STHIL CHAINSAWS & ACCESSORIES	1,1	1,583.15	1,583.15
EFT12527 INV 279519	27/09/2016	METROOF ALBANY METROOF ALBANY	SUPPLY COLORBOND ROLLER DOOR -3-2X 3.0 HIGH(CLEAR) SUPPLY COLORBOND ROLLER DOOR -3-2X 3.0 HIGH(CLEAR)	1,1	1,844.10	1,844.10
EFT12528	EFT12528 27/09/2016 INV 0909/32 10/09/2016	BREMER BAY RESORT BREMER BAY RESORT	CATERING FOR SCMG COMMITTEE MEETING AT THE BREMER BAY TOWN HALL 14 PEOPLE, FRIDAY 9TH SEPTEMBER 2016 CATERING FOR SCMG COMMITTEE MEETING AT THE BREMER BAY TOWN HALL 14 PEOPLE, FRIDAY 9TH SEPTEMBER 2016	-	308.00	308.00
EFT12529 INV 000010	EFT12529 27/09/2016 INV 0000101620/09/2016	JERRAMUNGUP SPORTS CLUB INC JERRAMUNGUP SPORTS CLUB INC	POWER CHARGES FOR JERRAMUNGUP ENTERTAINMENT CENTRE 25 JULY & 20 SEPT 2016 POWER CHARGES FOR JERRAMUNGUP ENTERTAINMENT CENTRE 25 JULY & 20 SEPT 2016		480.43	480.43
EFT12530 INV 000100	EFT12530 27/09/2016 INV 0001008820/09/2016	BREMER BAY COMMUNITY RESOURCE CENTRE BREMER BAY COMMUNITY RESOURCE CENTRE	COUNCIL MEETING LUNCH - 13 PEOPLE 21/09/2016 COUNCIL MEETING LUNCH - 13 PEOPLE 21/09/2016	1	325.00	325.00
EFT12531 INV 1496	27,09/2016	BREMER BAY EARTHMOVING CONTRACTORS BREMER BAY EARTHMOVING CONTRACTORS	CONTRACTOR WORKS - STRATEGIC FIRE BREAK MAINTENANGE CONTRACTOR WORKS - STRATEGIC FIRE BREAK MAINTENANGE	. 88	00'085'8	8,580.00

Date:	04/10/2016 8:26:12AM		Shire of Jerramung up Accounts Payable Report	USER	KIARA LEESON 13	NOS
Cheque ÆFT No	T Date	Name	B In wice Description	Bank Code	INV Amount	Amount
EFT12532	27/09/2016	ASHMON LAWN MOWING SERVICE	BREMER BAY TRANSFER STATION 28 HOURS @ STOTHR - PAPERBARKS & ROAD VERGES			1,105.00
INV 0339	21,09/2016	ASHMON LAWN MOWING SERVICE	BREMER BAY TRANSFER STATION 28 HOURS @ \$30/HR - PAPERBARKS & ROAD VERGES		1,105.00	
EFT12533	27/09/2016	CITY OF ALBANY	HEALTH TEAM COSTS AS PER PROVSION OF SERVICES BETWEEN COA & SOJ. 117 - 59/2016			4,965.20
INV 71816	13,09/2016	CITY OF ALBANY	HEALTH TE AM COSTS AS PER PROVSION OF SERVICES BETWEEN COA & SOJ - 117 - 59/2016		4,775.20	
INV 71839	15/09/2016	CITY OF ALBANY	CERTIFICATION FOR SHED PLANS - FEES		190.00	
EFT12534	27/09/2016	JERRAMUNGUP COMMUNITY RESOURCE	CLEANING CONTRACT 1/8 - 31 /R2016 & MONTHLY			66 669
NV 00006	INV 0000643020,09/2016	GENING JERRAMINGUP COMMUNITY RESOURCE GENIRE	CLEANING CONTRACT 1/8 - 31/R2016 & MONTHLY CLEANING SUPPLIES		66 669	
EFT12535	27/09/2016	G & MDETERGENTS	RUBBISH BAGS MILLERS POINT & BREMER BAY TOWNSITE			246.00
INV 00011	INV 0001115216,09/2016	G & M DETERGENTS	RUBBISH BAGS MILLERS POINT & BREMER BAY TOWNSTTE		246.00	
EFT12536	27/09/2016	BAREFOOT CLOTHING MANUFACTURERS	Uniform Emp 154 - 2016/2017 Snancial year			424.70
INV 135000	INV 135008 14/09/2016	BAREFOOT CLOTHING MANUFACTURERS	Uniform Emp 154 - 2016/2017 financial year		424.70	
EFT12537	27,09/2016	ALBANY LOCK SERVICE	1 x padlock - new comb, mk supply 1 key for new comb, keyed as previous t's locks & 2 x lockwood cylinder locks for b'b arreit w.k. amenise room			496.00
INV 00065.	INV 0006528312/09/2016	ALBANY LOCK SERVICE	 x padlock - new comb, mk supply 1 key for new comb, keyed as previous 15 locks & 2 x lockwood cylinder locks for b'b airstrip w/c, amenities room 		496.00	
EFT12538	27/09/2016	BANKWEST	CREDIT CARD PAYMENT 1808 - 1809/2016			713.78
INV CCPA	INV CCPAY M8/09/2016	BANKWEST	CREDIT CARD PAYMENT 1808 - 1809/2016		713.78	
EFT12539	27/09/2016	ZIFORM	PRINTING AND POSTAGE OF 2016/2017 RATES NOTICES			4,922.88
INV 16729	INV 167291 23/08/2016	ZIFORM	PRINTING AND POSTAGE OF 2016/2017 RATES NOTICES		4,922.88	

Date: Time:	04/10/2016 8:26:12AM		Shire of Jerramungup Accounts Payable Report	USER	USER: KIARALEESON PAGE: 14	NO
Cheque /EFI No	r Date	Name	In voice Description	Bank Code	INV	Amount
EFT12540	27/09/2016	AUSTRALIAN COMMUNICATIONS AND MEDIA AUTHORITY	LICENCE RENEWAL - 1159654/1 BROADCASTNGREFRA NSMISSION - KEATING SITE, LOT AGO CARDINED STILLED	1		43.00
INV 500406	INV 5004065725.08/2016	AUSTRALIAN COMMUNICATIONS AND MEDIA AUTHORITY	1452 GARDNER STERMAL - 11596 S471 BROADCASTING RETRA NSMISSION - KEATING SITE, LOT 1492 GARDNER STH RD		43.00	
EFT12541	27/09/2016	JERRA MUNGUP ENT ERPRISES	INSTANT ENGINE STARTER 350G	-		20.30
INV 000589	NV 0005896503/08/2016	JERRAMUNGUP ENT ERPRISES	INSTANT ENGINE STARTER 350G		2030	
EFT12542	27/09/2016	GREAT SOUTHERN ZONE OF WALGA	A NNUAL SUBSCRIPTION 2016/2017	1		935.00
INV ANNU	INV ANNUAIO1.07/2016	GREAT SOUTHERN ZONE OF WALGA	ANNUAL SUBSCRPTION 2016/2017		935.00	
EFT12543	29/09/2016	S & EELECTRICAL	Install Windsock tower lights - Bremer Bay Airstrip	1		827.04
INV 000053	INV 0000577927/09/2016	S & E ELECTRICAL	3 hours labour - Installation of the PAALC system at Bremer Bay		280.50	
NV 000056	INV 0000567727/09/2016	S & E ELECTRICAL	A menup Install Windsock to wer lights - Bremer Bay Airstrip		546.54	
EFT12544	29/09/2016	BREMER PRODUCE	CONTRACT CLEANING SERVICES BREMER BAY-	-		14,401.00
INV S7	30,09/2016	BREMER PRODUCE	CONTRACT CLEANING SERVICES BREMER BAY- SEPTEMBER 2016		14,401.00	
EFT12545	29/09/2016	CLASSIC FUNDING GROUP	LEASING COSTS ASSOCIATED WITH KMINOLTA C554E	-		1,477.90
INV 027479	9 27/09/2016	CLASSIC FUNDING GROUP	LEASING COSTS ASSOCIATED WITH KMINOLTA C554E COPIER - OCTOBER 2016		1,477.90	
EFT12546	29/09/2016	OCEANSIDE PLUMBING AND GAS	2 CORAL SEA ROAD - replace galv waste- water pipe , kitchen- lameler - bat broom	1		3,505.66
INV 000002	NV 000002 1918/09/2016	OCEANSIDE PLUMBING AND GAS	2 CORAL SEA ROAD - replace galv waste- water pipe , krichen- laundry - bathroom		3,505.66	
EFT12547	29/09/2016	KATANNING GLASS SUPPLES	SUPPLY AND INSTALL COMMERCIAL GLAZED ALUMINUM EXIT DOORS AS QUOTED AT JERRAMINGHENT CENTRE	-		8,332.13
INV 000032	NV 0000329527/09/2016	KATANNING GLASS SUPPLES	Supply and install one glass shower cubicle and vanity mirror at 2 coral sea road		1,399.42	

Date:	8-26-12AM		Shire of Jerramung up	USER	KIA RA LEESON	NOS
Cheque /EFT No	r D≰e	Name	In voice Des ription	Bank	INV Amount	Amount
INV 000032	INV 0000329627/09/2016	KATANNING GLASS SUPPLES	REGLAZE JERRAMUNGUP DEPOT WORK SHOP WINDOWS		1,146.75	
INV 000032	INV 0000329427/09/2016	KATANNING GLASS SUPPLES	SUPPLY AND INSTALL COMMERCIAL GLAZED ALUMINUM EXIT DOORS AS QUOTED AT JERRAMUNGUP ENT. CENTRE		5,785.96	
EFT12548	29/08/2016	G FELESINA & KMFELESINA	MAN TIP & BURY RUBBISH 18/9, 20/9, 259 & 27/9	1		2,460.00
INV 1259	27/09/2016	G FELESINA & KM FELESINA	MAN TIP & BURY RUBBISH 18/9, 20/9, 25/9 & 27/9		1,800.00	
INV 86	28/09/2016	G FELESINA & KM FELESINA	TIL ING OF LAUNDRY 4 DERRICK STREET - 22 & 24 MARCH		000099	
EFT12549	29/08/2016	CLASSIC CABINETRY	2 CORAL SEA RD - UPGRADE BATHROOM AS PER QUOTE NO 9724	1		20,275.65
INV 000135	INV 0001355227/09/2016	CLASSIC CABINETRY	2 CORAL SEA RD - UPGRADE BATHROOM AS PER QUOTE NO 9724	I	12,247.46	
INV 001355	INV 0013551 27/09/2016	CLASSIC CABINETRY	2 CORAL SEA RD - SUPPLY & FIT KITCHEN AS PER QUOTE		8,028.19	
EFT12550	29/08/2016	ALBANY LOCK SERVICE	1 x padlock & 1 x core front entry for Depot	1		148.40
INV 000655	INV 0006551527/09/2016	ALBANY LOCK SERVICE	1 x padlock & 1 x core front entry for Depot		148.40	
EFT12551	29/09/2016	TOLL IPEC	FREIGHT - ALBANY LOCK & PCS	1		46.87
INV 0249	16/09/2016	TOLL IPEC	FREIGHT - ALBANY LOCK & PCS		46.87	
28049	07/09/2016	SYNERGY	SUPPLY PERIOD 25 JULY TO 24 AUGUST 2016 STREETL KHT TARBE CHARGE - STREETLICHTS	_		4,484.75
INV 595505	NV 5955058701.09/2016	SYNERGY	SUPPLY PERIOD 25 JULY TO 24 AUGUST 2016 STREETLICHT TARFF CHARGE - STREETLIGHTS		4,484.75	
28050	07/08/2016	BUILDING AND CONSTRUCTION TRAINING FUND	BUILDING LEVY PAYMENTS AUGUST 2016 - LESS COMMISSION	1		473.50
INV AUGU	INV AU GUST02,09/2016	BUILDING AND CONSTRUCTION TRAINING FUND	BUILDING LE VY PAYMENTS AUGUST 2016 - LESS COMMISSION		473.50	
28051	07/09/2016	TELSTRA	Mobile Phone Charges - works, planning, executive staff, ranger, BRDC & benithing	1		4,541.73
INV 250381	INV 2503813423.08/2016	TEISTRA	SERVICE & EQUIPRENTAL TO 18/9/2016 ; USAGE CHARGES TO 18/08/2016		82.84	

Date	04/10/2016 8:26:124M		Shire of Jerramung up	USER	USER: KIARA LEESON PAGE: 16	NOS
Cheque /EFT No	/EFT Date	Name	In write Description	Bank Code A	INV	Amount
INV 45	INV 4566063622/08/2016	TELSTRA	Mobile Phone Charges - works, planning, executive staff, ranger,	- 24	2,168.52	
			BRPC & building			
INV 63	INV 6344067727/08/2016	TELSTRA	USAGE CHARGES TO 228/2016 & SERVICE & EQUIP RENTAL TO 22/9/2016		39.26	
INV 63.	INV 6336743027/08/2016	TELSTRA	USAGE CHARGES TO 228/2016 & SERVICE & EQUIP		40.44	
INV 63	INV 6336244080/08/2016	TELSTRA	RENTAL TO 22/9/2016 USAGE CHARGES TO 22/8/2016 & SERVICE & EOUIP		1280.14	
			RENTAL TO 22/09/2016	•		
INV 62	INV 627383 3680/08/2016	TELSTRA	USAGE CHARGES TO 228/2016 & SERVICE & EQUIP		113.48	
NV 09	INV 0985677627/08/2016	TELSTRA	DESCRIPTION OF THE PROPERTY OF STRUCTURE & EQUIP		448.04	
INV 63	NV 6318724527,08/2016	TE STRA	LISAGE CHARGES TO 2208/2016 & SERVICE & EOUR		331.07	
	0.000	A SECOND A PACTA	RENTAL TO 22:09/2016			
INV 63.	INV 6335743027/08/2016	TELSTRA	SERVICE & EQUIPRENTAL TO 22,09/2016		37.94	
28052	07/09/2016	WATER CORPORATION	WATER USE & SERVICE CHARGE			158.13
NV 90	INV 9007792323/08/2016	WATER CORPORATION	WATER USE & SERVICE CHARGE		19.43	
NV 90	INV 9007791922/08/2016	WATER CORPORATION	WATER USE & SERVICE CHARGE		97.04	
NV 90	INV 9007791131/08/2016	WATER CORPORATION	WATER USE & SERVICE CHARGE		17.91	
INV 90.	NV 9007792126/08/2016	WATER CORPORATION	WATER USE & SERVICE CHARGE		23.75	
28053	27/09/2016	SYNERGY	SUPPLY PERIOD FROM 577/2016 - 31/8/2016			11,788.80
INV 47	INV 4765964215/09/2016	SYNERGY	SUPPLY PERIOD FROM 67/2016 - 14/09/2016		319.80	
INV 718	INV 7190425106/09/2016	SYNERGY	SUPPLY PERIOD FROM 57/2016 - 31/8/2016		216.15	
INV 21	INV 2150225006/09/2016	SYNERGY	SUPPLY PERIOD FROM 57/2016 - 31/8/2016		652.70	
NV 18	INV 1846624506/09/2016	SYNERGY	SUPPLY PERIOD FROM 57/2016 - 31/8/2016		884.55	
INV 94	INV 942443 5506/09/2016	SYNERGY	SUPPLY PERIOD FROM 57/2016 - 31/8/2016		506.55	
NV 50	INV 5018269206/09/2016	SYNERGY	SUPPLY PERIOD FROM 57/2016 - 31/8/2016		632.30	
INV 25	INV 2561968906/09/2016	SYNERGY	SUPPLY PERIOD PROM 577/2016 - 31/8/2016		22.85	
NV 20	INV 2042033507/09/2016	SYNERGY	SUPPLY PERIOD FROM 67/2016 - 29/2016		356.70	

Date:	04/102016 8:26:124M		Shire of Jerramung up Accounts Payable Renort	USER	KIARA LEESON	NO
					:	
Cheque /EFT No	EFT Date	Name	In voice Description	Bank Code	INV Amount	Amount
INV 245	INV 2459401509/09/2016	SYNERGY	SUPPLY PERIOD FROM 7/7/2016 - 7/9/2016		45.40	
INV 804	INV 8041671106/09/2016	SYNERGY	SUPPLY PERIOD FROM 57/2016 - 31/8/2016		748.80	
INV 212	INV 2128644406/09/2016	SYNERGY	SUPPLY PERIOD FROM 57/2016 - 31/8/2016		1,920.25	
NV 968	INV 9681607507/09/2016	SY NERGY	SUPPLY PERIOD FROM 7/7/2016 - 2/9/2016		31.90	
INV 659	INV 6599052407/09/2016	SYNERGY	SUPPLY PERIOD FROM 7/7/2016 - 2/9/2016		206.20	
1NV 964	INV 9647302507/09/2016	SYNERGY	SUPPLY PERIOD FROM 67/2016 - 1/9/2016		331.05	
INV 101	INV 1012409907/09/2016	SY NERGY	SUPPLY PERIOD FROM 7/7/2016 - 2/9/2016		29.15	
INV 983	INV 9833215507,09/2016	SY NERGY	SUPPLY PERIOD FROM 7/7/2016 - 2/9/2016		1,362.85	
INV 108	INV 105003 2309/09/2016	SYNERGY	SUPPLY PERIOD FROM 87/2016 - 7/9/2016		31.40	
INV 357.	INV 3572377109/09/2016	SYNERGY	SUPPLY PERIOD FROM 87/2016 - 7/9/2016		09'86	
INV 96S	INV 9652053109/09/2016	SY NERGY	SUPPLY PERIOD FROM 7/7/2016 - 7/9/2016		190.90	
INV 896	INV 8962770109/09/2016	SY NERGY	SUPPLY PERIOD FROM 7/7/2016 - 1/9/2016		658.25	
NV 906	INV 9068684509/09/2016	SYNERGY	SUPPLY PERIOD FROM 7/7/2016 - 7/9/2016		138.80	
INV 704	INV 7040728206/09/2016	SYNERGY	SUPPLY PERIOD FROM 7/7/2016 - 5/9/2016		28.15	
INV 649	INV 6499667006,09/2016	SY NERGY	SUPPLY PERIOD FROM 57/2016 - 31/8/2016		31.90	
996 ANI	INV 9667921206/09/2016	SY NERGY	SUPPLY PERIOD FROM 57/2016 - 31/8/2016		759.05	
INV 935	INV 9359309906,09/2016	SYNERGY	SUPPLY PERIOD FROM 57/2016 - 31/8/2016		1,288.90	
INV 513	INV 5138992306/09/2016	SY NERGY	SUPPLY PERIOD FROM 57/2016 - 31/8/2016		35.55	
INV 113	INV 1130181106/09/2016	SYNERGY	SUPPLY PERIOD FROM 57/2016 - 31/8/2016		82.85	
INV 232	INV 2320256506/09/2016	SYNERGY	SUPPLY PERIOD FROM 57/2016 - 31/8/2016		177.25	
28054	27/09/2016	TELSTRA	SMS TEXT MESS AGING SERVICE	-		1,398.10
INV 456	INV 4566063702/09/2016	TELSTRA	SMS TEXT MESSAGING SERVICE		1,398.10	
28055	29/09/2016	SYNERGY	SUPPLY PERIOD FROM 87/2016 - 9/9/2016	1		37.40
INV 210	INV 2104072520/09/2016	SYNERGY	SUPPLY PERIOD FROM 87/2016 - 99/2016		37.40	

Date: 0	04/10/2016		Shire of Jerramungup	USER	KIA RA LEESON	NON
Time:	8:26:12AM		Accounts Payable Report	PAGE	18	
Cheque /EFT No	Date	Name	In voice Description	Bank Code	INV Amount	Amount
DD14715.1	07/09/2016	WA SUPER (WA LOCAL GOVERNMENT	Payroll deductions	1		10,180.01
INV STIPER	NV STIPER 07/09/2016	SUPER PLAN) WASTIRER OWN TO CALL GOVERNMENT	Superantum in contradictions	_	133667	
Na Social	01024010	SUPER PLAN)	ouple animagnon ventrousous		10.000 %	
INV DEDUC	NV DEDUCT07/09/2016	WA SUPER (WA LOCAL GOVERNMENT SUPER PLAN)	Payroll deductions	_	200.00	
INV DEDUC	INV DEDUCTO7/09/2016	WA SUPER (WA LOCAL GOVERNMENT	Payroll deductions	_	1,092.72	
INV DEDUC	NV DEDUCT07/09/2016	WALLOCAL GOVERNMENT	Payroll deductions	_	348.74	
INV DEDUC	NV DEDUCTO7/09/2016	SUPER PLAN) WA SUPER (WA LOCAL GOVERNMENT STIBER PLAN)	Payroll deductions		276.18	
INV DEDUC	INV DEDUCTO7/09/2016	WA SUPER (WA LOCAL GOVERNMENT SUPER PLAN)	Payroll deductions	_	935.70	
DD14715.2	07/09/2016	COLONIAL SUPER RETTREMENT FUND	Superarmustion contributions	-		704.90
INV DEDUC	NV DEDUCTO7/09/2016	COLONIAL SUPER RETIREMENT FUND	Payroll deductions		134.42	
INV DEDUC	INV DEDUCTO7/09/2016	COLONIAL SUPER RETIREMENT FUND	Payroll deductions		100.00	
INV DEDUC	NV DEDUCTO7/09/2016	COLONIAL SUPER RETIREMENT FUND	Payroll deductions	1	56.01	
INV SUPER	INV SUPER 07/09/2016	COLONIAL SUPER RETIREMENT FUND	Sup-erannuation contributions	_	414.47	
DD14715.3	DD14715.3 07/09/2016	BT SUPER FOR LIFE	Superamnution contributions	1		403.25
INV DEDUC	INV DEDUCTO7/09/2016	BT SUPER FOR LIFE	Payroll deductions	1	156.10	
INV SUPER	INV SUPER 07/09/2016	BT SUPER FOR LIFE	Superammetion contributions	_	247.15	
DD14715.4	07/09/2016	ONEPATH MASTERFUND	Superamnution contributions	1		202.14
INV SUPER	07/09/2016	ONEPATH MASTERFUND	Sup-transmetrion contributions	_	202.14	
DD14715.5	07/09/2016	BENDIGO SUPERANNUA TION PLAN	Superamustion contributions	1		49.77
INV SUPER	07/09/2016	BENDIGO SUPERANNUA TION PLAN	Superamustion contributors		49.77	
DD14715.6	07/09/2016	AUSTRALIAN SUPER	Superamustion contributions	1		212.84
INV SUPER	INV SUPER 07/09/2016	AUSTRALIAN SUPER	Superamnation contributions	_	212.84	

Date:	04/102016 8:26:12AM		Shire of Jerramungup Accounts Payable Report	USER	USER: KIARALEESON PAGE: 19	NO
Cheque /EFT No	T Date	Name	In wrice Description	Bank Code	INV	Amount
DD14715.7	07/09/2016	BT SUPER FOR LIFE	Superammentation contributions	1		234.14
INV SUPER	R 07/09/2016	BT SUPER FOR LIFE	Superammation contributions	_	234.14	
DD14723.1	14/09/2016	SHIRE OF JERRAMUNGUP	BP16-025 - BUILDING SERVICE LEVY - STORAGE SHED AT	_		61.65
INV BP16-	INV BP16-02513/09/2016	SHIRE OF JERRAMUNGUP	28 DERRICK STREET 28 DERRICK STREET	_	61.65	
DD14730.1	21/09/2016	WA SUIFER (WA LOCAL GOVERNMENT STIFFED DIAN)	Payroll deductions	_		10,391.76
INV SUPE	INV SUPER 21/09/2016	SO TEN FLANS SO TEN PLANS	Superannuation contributions		7,443.91	
INV DEDU	NV DEDUCT21,09/2016	SO FER FLANS	Payroll deductions	1	276.18	
INV DEDU	NV DEDUCT21/09/2016	SUPER LIAMY WA SUPER (WA LOCAL GOVERNMENT STIPER PLAN)	Payroll deductions	_	1,030.21	
INV DEDU	NV DEDUCT21,09/2016	WASHINGTON OVERNMENT STREET BY AND	Payroll deductions	_	200.00	
INV DEDU	NV DEDUCI21/09/2016	WALDOCAL GOVERNMENT STIFFE PLANS	Payroll deductions	_	1,092.72	
INV DEDU	INV DEDUCT21,09/2016	WA SUPER (WA LOCAL GOVERNMENT SUPER PLAN)	Payroll deductions	_	348.74	
DD14730.2	21/09/2016	COLONIAL SUPER RETIREMENT FUND	Sup-eramustion contributions	1		904.90
INV DEDU	INV DEDUCT21/09/2016	COLONIAL SUPER RETIREMENT FUND	Payroll deductions	-	134.42	
INV DEDU	INV DEDUCT21/09/2016	COLONIAL SUPER RETIREMENT FUND	Payroll deductions	-	300.00	
INV DEDU	NV DEDUCT21,09/2016	COLONIAL SUPER RETIREMENT FUND	Payroll deductions	-	56.01	
INV SUPE	INV SUPER 21/09/2016	COLONIAL SUPER RETIREMENT FUND	Superarmustion contributions	_	414.47	
DD14730.3	DD14730.3 21/09/2016	BT SUPER FOR LIFE	Superannuation contributions	1		403.25
INV DEDU	INV DEDUCT21/09/2016	BT SUPER FOR LIFE	Payroll deductions	-	156.10	
INV SUPE	NV SUPER 21/09/2016	BI SUPER FOR LIFE	Superarmustion contributions	-	247.15	
DD14730.4	DD14730.4 21/09/2016	ONEPATH MASTERFUND	Superamustion contributions	1		202.14

Date: 0	04/102016 8:26:12AM		Shire of Jerramungup Accounts Payable Report	PAGE	USER: KIARALEESON PAGE: 20	NOS
Cheque /EFT No	Die	Name	In voice Description	Bank	INV Amount	Amount
INV SUPER	NV SUPER 21,09/2016	ONEPATH MASTERFUND	Superamuetion contributions	1	202.14	
DD14730.5	DD14730.5 21/09/2016	PRIME SUPER	Superammation contributions	_		132.50
NV DEDUC	INV DEDUCT21/09/2016	PRIME SUPER	Payroll deductions		51.29	
NV SUPER	INV SUPER 21,09/2016	PRIME SUPER	Superannuation contributions	_	8121	
DD14730.6	DD14730.6 21/09/2016	BENDIGO SUPERANNUA TION PLAN	Superamuation contributions	-		49.77
NV SUPER	INV SUPER 21,09/2016	BENDIGO SUPERANNUA TION PLAN	Superannuation contributions	_	49.77	
3D14730.7	DD14730.7 21/09/2016	AUSTRALIAN SUPER	Superamuation contributions	-		305.36
NV SUPER	INV SUPER 21,09/2016	AUSTRALIAN SUPER	Superannuation contributions	_	305.36	
3D14730.8	DD14730.8 21/09/2016	HOSTPLUS SUPERANNUATION FUND	Superamutation contributions	_		111.58
NV SUPER	INV SUPER 21,09/2016	HOSTPLUS SUPERANNUATION FUND	Superarmation contributions	_	111.58	
OD14730.9	DD14730.9 21,08/2016	BT SUPER FOR LIFE	Superamuation contributions	-		234.14
NV SUPER	INV SUPER 21/09/2016	BT SUPER FOR LIFE	Superannution contributions	_	234.14	

REPORT TOTALS

Bank Code	Bank Name	TOTAL
1	MUNICIPAL 5332607	563,007.32
7	TRUST BANK 0042691	71,276.92
TOTAL		FC F3C F3.9

SUBMISSION TO: Finance AGENDA REFERENCE: 10.2.2

SUBJECT: Monthly Financial Report LOCATION/ADDRESS: Shire of Jerramungup Charmaine Solomon

DISCLOSURE OF ANY INTEREST: Nil

DATE OF REPORT: 11th October 2016

SUMMARY

This report presents the monthly financial report to Council which is provided as an attachment to the agenda. The recommendation is to receive the monthly financial report.

ATTACHMENT

Attachment 10.2.2 – Monthly Financial Report Period Ending 30th September 2016

BACKGROUND

As per the Financial Management Regulation 34 each Local Government is to prepare each month a statement of financial activity reporting on the sources and applications of funds, as set out in the annual budget under regulation 22(1) (d), for that month with the following detail

- The annual budget estimates,
- The operating revenue, operating income, and all other income and expenses,
- Any significant variations between year to date income and expenditure and the relevant budget provisions to the end of the relevant reporting period,
- Identify any significant areas where activities are not in accordance with budget estimates for the relevant reporting period,
- Provide likely financial projections to 30 June for those highlighted significant variations and their effect on the end of year result,
- Include an operating statement, and
- Any other required supporting notes.

CONSULTATION

Council financial records.

COMMENT

This report contains annual budget estimates, actual amounts of expenditure, revenue and income to the end of the month. It shows the material differences between the budget and actual amounts where they are not associated to timing differences for the purpose of keeping Council abreast of the current financial position.

STATUTORY REQUIREMENTS

Section 6.4 of the Local Government Act 1995 and Regulation 34 of the Local Government (Financial Management) Regulations 1996 require that financial activity statement reports are provided each month reporting on the sources and applications of funds, as set out in the annual budget under regulation 22(1)(d) for that month.

The report is to be presented at either the next Ordinary meeting after the end of the month, or if not prepared in time to the next Ordinary meeting after that meeting.

STRATEGIC IMPLICATIONS

This item relates to the following component from the Shire of Jerramungup Community Plan 2016 - 2026;

Aspiration 2.5: To provide strong civic leadership and governance systems that are open and transparent and ethical.

FINANCIAL IMPLICATIONS

As detailed within the Monthly Financial Report

POLICY IMPLICATIONS

Accounting policies as detailed within the Monthly Financial Report

WORKFORCE IMPLICATIONS

Nil

VOTING REQUIREMENTS

Simple Majority

RECOMMENDATION

That Council receive the Monthly Financial Report for the period ending 30th September 2016 in accordance with Section 6.4 of the Local Government Act 1995.

OC161004 Moved Cr Daniel / Seconded Cr Leenhouwers

That Council receive the Monthly Financial Report for the period ending 30th September 2016 in accordance with Section 6.4 of the Local Government Act 1995, subject to an amendment to Note 9 Cash Backed Reserve. Reserve transfers to be noted in 'actual transfers in' instead of 'actual interest earned'.

Carried 6-0

Shire of Jerramungup

MONTHLY FINANCIAL REPORT

For the Period Ended 30th September 2016

TABLE OF CONTENTS

Statement of Financial Activity

Note 1	Significant Accounting Policies
Note 2	Graphical Representation
Note 3	Net Current Funding Position
Note 4	Cash and Investments
Note 5	Major Variances
Note 6	Out of Budget Expense Approvals
Note 7	Receivables
Note 8	Grants and Contributions
Note 9	Cash Backed Reserves
Note 10	Capital Disposals and Acquisition:
Note 11	Trust

LOCAL GOVERNMENT ACT 1995 LOCAL GOVERNMENT (FINANCIAL MANAGEMENT) REGULATIONS 1996

1

Shire of Jerramungup STATEMENT OF FINANCIAL ACTIVITY (Nature or Type) For the Period Ended 30th September 2016

S S S N		Note	Revised Annual Budget	YTD Budget (4)	YTD Actual (b)	Var. \$ (b)-(a) 3	Var. % (b)-(a)/(b) 3
Profit on Asset Disposal 10 66,654 16,662 0 16,4623 15,050 5,95 5,050 1,0	Operating Revenues			\$	\$		
Feet and Charges Service Charges 0 0 0 0 0 0 0 0 0 0 0 0 0 0 0 0 0 0 0	Grants, Subsidies and Contributions		2,168,709	539,925	434,144	(105,781)	(24.4%)
Service Charges 0	Profit on Asset Disposal	10	66,654	16,662	0	(16,662)	(100.0%)
Interest Earnings	Fees and Charges		744,143	429,934	456,872	26,938	5.9%
AB2,000 1,20,498 79,348 (41,150) Total (Excluding Rates)	Service Charges		0	0	0	0	
Total (Excluding Rates) Operating Expense Employee Costs (1,672,687) (468,021) (460,730) 7,291 1,685 Materials and Contracts (2,691,434) (672,660) (508,827) 161,833 12,28 V Utilities Charges (1,57,687) (468,021) (460,730) 7,291 1,685 Depreciation (Non-Current Assets) (1,538,717) (409,617) 0 400,617 100,058 1,000,0	Interest Earnings		61,755	15,435	22,409	6,974	31.1%
Operating Expense (1,872,687) (468,021) (460,730) 7,291 1.8% Employee Costs (1,872,687) (468,021) (460,730) 7,291 1.8% Waterials and Contracts (2,992,434) (672,660) (508,827) 161,833 32.7% ▼ Utilities Charges (1,538,717) (409,617) 0 400,417 100.0% ▼ Interest Expenses (42,194) (10,536) 3,544 14,880 (997,38) 1,897,38 1,686,09 (90,23) (90,612) (90	Other Revenue		482,000	120,498	79,348	(41,150)	(51.9%)
Employee Costs (1,872,687) (468,021) (460,730) 7,291 1.88 Materials and Contracts (2,691,434) (672,660) (508,827) 181,833 32.3. ▼ Utilities Charges (1,597,73) (39,946) (51,274) (11,428) (22,35) ▲ Depreciation (Non-Current Assets) (1,638,717) (409,917) 0 400,817 100.0% Insurance Expenses (42,194) (10,536) 3,544 14,809 (92.75) 181,838 100.0% Insurance Expenses (233,928) (58,386) (144,609) (86,229) (159,814 100.0% Insurance Expenses (233,928) (58,386) (144,609) (15,940) (15,9		s)	3,523,261	1,122,454	992,773	(129,681)	
Materials and Contracts	Operating Expense						
Utilities Charges			4 - 2 7 7	4	4		
Depreciation (Non-Current Assets)			garage and an argument	4	4		32.2%
Interest Expenses			for any and	6	(51,274)		
Insurance Expenses (233,928) (58,386) (144,609) (186,223) (59.8% A Loss on Asset Disposal 10 (36,074) (9,018) (27,392) (18,174) (251,332) (107,2% A Funding Balance Adjustment Total Funding Balance Adjustment Add Back Depreciation Adjust (Profit)/Loss on Asset Disposal 10 (36,518,445) (1,633,692) (1,390,430) (1,390,430) Movement in Provisions Accurate 10 (38,580) (7,644) (27,392) (38,395) (1,390,430) (1,29,587) Movement in Provisions Accurate 10 (38,580) (7,644) (27,392) (38,395) (1,27,98 A Movement in Provisions Accurate 10 (38,580) (7,644) (27,392) (38,395) (1,27,98 A Movement in Provisions Accurate 10 (38,580) (7,644) (27,392) (38,395) (1,27,98 A Movement in Provisions Accurate 10 (38,580) (7,644) (27,392) (38,395) (38,595) (38,595) (39,515)		1	4-4	4	0		200.010
Color Colo							4
Total S6,352 14,391 (201,141) (215,512) (207,28)							
Total Funding Balance Adjustment		10	An any and any	6-1			
Funding Balance Adjustment Add Back Depreciation Add Back Depreciation Add Back Depreciation Movement in Provisions Accruals Net Operating (Ex. Rates) Capital Revenues Grants, Subsidies and Contributions B 1,886,784 10 295,000 273,750 83,000 875,000							(107.2%)
Adjust (Profit)/Loss on Asset Disposal Adjust (Profit)/Loss on Asset Disposal Movement in Provisions Accruals Net Operating (Ex. Rates) Capital Revenues Capital Revenues S1,886,784 471,696 456,364 Proceeds from Disposal of Assets 10 28,000 87,500 0 0 (8,500) Proceeds from New Debentures 10 0 0 0 0 (87,500) Proceeds from New Debentures 10 0 0 0 0 0 0 0 0 0 0 0 0 0 0 0 0 0 0		DI	(6,618,445)	(1,653,693)	(1,390,430)	263,263	
Adjust (Profit)/Loss on Asset Disposal Movement in Provisions Accruals Net Operating (Ex. Rates) Capital Revenues Grants, Subsidies and Contributions 8 1,886,784 471,696 456,364 (15,312) (34N) Proceeds from Disposal of Assets 10 295,000 73,750 68,300 (8,750) (120,00) Proceeds from New Debentures 9 26,000 87,500 0 0 (87,500) (200,00) Proceeds from Advances 0 0 0 0 0 0 0 0 0 0 0 0 0 0 0 0 0 0 0							
Net Operating (Ex. Rates) (1,487,047) (129,266) (313,890) (184,624)					27.202		(accepted)
Net Operating (Ex. Rates)		10	(30,580)	(7,044)			127.9%
Capital Revenues Carants, Subsidies and Contributions B							
Grants, Subsidies and Contributions 8 1,886,784 471,696 456,364 (15,312) (1,4%) Proceeds from Disposal of Assets 10 295,000 73,750 65,300 (8,850) (12,9%) Proceeds from New Debentures 0 0 0 0 Proceeds from Sale of Investments 0 0 0 0 Proceeds from Advances 0 0 0 0 Self-Supporting Loan Principal 0 0 0 0 Transfer from Reserves 9 141,670 141,670 39,513 (102,151) (258,5%) Capital Expenses 10 (237,780) (59,445) (39,765) (237,941) (71.5%) Furniture and Equipment 10 (311,644) (812,911) (259,952) (207,941) (71.5%) Furniture and Equipment 10 (8,600) (1,850) (2,477) (827) (33.4%) Infrastructure Assets - Roads 10 (2,915,402) (723,851) (34,877) (34,877) (34,173) (39,155) Infrastructure Assets - Other 10 (2,191,843) (547,961) (32,367) (515,994) (199,350) Repayment of Debentures (156,493) (39,123) (126,963) (177,940) (99,25) Advances to Community Groups 0 0 0 Transfer to Reserves 9 (395,518) (76,380) (171,927) (95,547) (55,98) Net Capital (4,958,873) (890,970) (570,735) 320,235 Total Net Operating + Capital (4,958,873) (890,970) (570,735) 320,235 Rate Revenue 3,124,811 3,124,811 3,124,954 143 0.0% Opening Funding Surplus(Deficit) 1,840,009 1,84		s)	(1,487,047)	(129,266)	(313,890)	(184,624)	
Proceeds from Disposal of Assets 10 295,000 73,750 85,300 (8,450) (12.9%) Proceeds from New Debentures 0 350,000 87,500 0 (87,500) (100.0%) Proceeds from Sale of Investments 0 0 0 0 0 0 0 0 0 0 0 0 0 0 0 0 0 0 0							
Proceeds from New Debentures Proceeds from Sale of Investments Proceeds from Advances 0 0 0 0 0 0 0 0 0 0 0 0 0 0 0 0 0 0 0		_				4	
Proceeds from Sale of Investments Proceeds from Advances 0 0 0 0 0 0 0 0 0 0 0 0 0 0 0 0 0 0 0		10			65,300		
Proceeds from Advances Self-Supporting Loan Principal Transfer from Reserves 9 141,670 143,670 39,519 (102,151) (258,5%) ▼ Capital Expenses Land and Buildings 10 (217,780) (59,445) (98,745) (39,320) (19,8%) ▲ Plant and Equipment 10 (311,644) (82,911) (220,852) (207,941) (71,5%) ▲ Furniture and Equipment 10 (8,600) (1,850) (2,477) (827) (33,4%) ↓ Infrastructure Assets - Roads 10 (2,913,402) (728,851) (34,677 634,173 669,8% ▼ Infrastructure Assets - Other 10 (2,191,443) (547,961) (32,287) (515,994 1593,0% ▼ Repayment of Debentures (156,493) (39,223) (126,963) (87,840) (89,2%) ▲ Advances to Community Groups 0 0 0 0 Transfer to Reserves 9 (395,516) (761,704) (216,963) (711,927 (95,547) (55,6%) ▲ Total Net Operating + Capital (4,958,873) (800,970) (570,735) 320,235 Rate Revenue 3,124,811 3,124,811 3,124,954 143 0.0% Opening Funding Surplus(Deficit) 1,840,009 1,840,009 1,812,865 (27,204) (1,5%)	Proceeds from New Debentures		350,000	87,500	0	(87,500)	(100.0%)
Self-Supporting Loan Principal 0 0 0 0 0 0 0 0 0			0	0	0	0	
Transfer from Reserves Total Capital Expenses Land and Buildings 10 (217,780) (59,445) (98,795) (203,320) (39,8%) Plant and Equipment 10 (311,644) (82,911) (290,852) (207,941) (71,5%) Furniture and Equipment 10 (8,600) (1,650) (2,477 (827) (33,4%) Infrastructure Assets - Roads 10 (2,915,402) (728,851) (94,677) (634,73 (689,8%) Infrastructure Assets - Other 10 (2,191,840) (597,961) (32,287 (515,934 1593,0%) Repayment of Debentures (136,493) (33,123) (126,963) (87,840) (69,2%) Advances to Community Groups 10 (0,145,280) (133,123) (126,963) (87,840) (69,2%) Total Net Operating + Capital (4,958,873) (890,970) (570,735) (320,235 Total Net Operating + Capital (4,958,873) (890,970) (570,735) (272,94) (1,5%) Rate Revenue Opening Funding Surplus(Deficit) 1,840,009 1,840,009 1,842,865 (272,94) (1,5%)			0	0	0	0	
Capital Expenses 10 2,673,454 774,616 561,183 (213,413) Land and Buildings 10 (227,780) (59,445) (38,765) (39,320) (39,85) Plant and Equipment 10 (311,646) (82,931) (290,852) (307,941) (71,5%) Furniture and Equipment 10 (8,600) (1,850) (2,477) (827) (827) (33,4%) Infrastructure Assets - Roads 10 (2,191,340) (728,851) (39,467) 634,173 669,3% Infrastructure Assets - Other 10 (2,191,340) (57,961) (32,377 634,173 669,3% Infrastructure Assets - Other 10 (2,191,340) (57,961) (32,377 634,173 669,3% Infrastructure Assets - Other 10 (2,191,340) (39,123) (126,963) (87,840) Infrastructure Assets - Other (156,493) (39,123) (126,963) (87,840) Infrastructure Assets - Other (156,493) (39,123) (126,963) (87,840) Infrastructure Assets - Other (156,493) (126,963) (127,840) Infrastructure Assets - Ot			0	0	0	0	
Capital Expenses Land and Buildings 10 (237,780) (59,445) (38,765) (39,320) (327,941) (73,941) (32,777) (827) (33,473) (69,385) (78,4677) (34,173) (69,385) V Infrastructure Assets - Roads 10 (2,913,402) (728,851) (34,677) (34,173) (69,385) V Infrastructure Assets - Other 10 (2,191,843) (547,961) (32,387) 515,594 1593,0% V Repayment of Debentures (156,490) (39,123) (126,963) (87,240) (69,2%) A Advances to Community Groups 0 0 0 0 0 0 0 (95,547) (95,547) (95,547) (95,547) (95,547) (95,547) (95,547) (95,547)							(258.5%)
Land and Buildings 10 (237,780) (59,445) (98,765) (29,20) (39,8%) ▲ Plant and Equipment 10 (311,644) (82,931) (220,852) (207,941) (71.5%) ▲ Furniture and Equipment 10 (8,600) (1,850) (2,477) (827) (827) (827) (827) (827) (827) (827) (82,173) 69,4173 <td< td=""><td></td><td>al</td><td>2,673,454</td><td>774,616</td><td>561,183</td><td>(213,433)</td><td></td></td<>		al	2,673,454	774,616	561,183	(213,433)	
Plant and Equipment 10 (331,644) (82,911) (290,852) (207,941) (71,5%) ▲ Furniture and Equipment 10 (8,600) (1,650) (2,477 (827) (32.78) (827) (33.4%) □ (2,915,402) □ (2,							
Furniture and Equipment 10 (8,600) (1,650) (2,477) (827) (33.4%) Infrastructure Assets - Roads 10 (2,915,402) (728,851) (94,677) 634,173 669.8% ▼ Infrastructure Assets - Other 10 (2,191,843) (547,961) (32,367) 515,594 1593.0% ▼ Repayment of Debentures (156,493) (126,693) (17,840) (69.2%) ▲ Advances to Community Groups 0 0 0 0 0 0 0 0 Transfer to Reserves 9 (205,516) (76,380) (171,927) (95,547) (55.6%) ▲ Total (6,145,269) (1,536,330) (818,028 718,292 (3,471,826) (761,704) (256,845) 504,859						4	
Infrastructure Assets - Roads 10 (2,915,402) (728,851) (94,677) (634,173 669.8%			4		g	(0.0130.14)	
10 (2,191,340) (3,247) (32,347) (32,347) (31,247) (
Repayment of Debentures (156,493) (33,123) (126,963) (87,840) (89,2%) Advances to Community Groups 0 0 0 0 Transfer to Reserves 9 (35,510) (76,380) (171,927) (95,547) (35,6%) Total (6,145,280) (1,536,320) (818,028) 718,292 Net Capital (3,471,826) (761,704) (236,845) 504,859 Total Net Operating + Capital (4,958,873) (890,970) (370,735) 320,235 Rate Revenue 3,124,811 3,124,954 143 0.0% Opening Funding Surplus(Deficit) 1,840,009 1,840,009 1,812,805 (27,204) (1,5%)							009.8%
Advances to Community Groups 1	min data de la della de la della del	10	4-2				***************************************
Transfer to Reserves 9 (305,518) (76,380) (171,927) (95,547) (55,6%) ▲ Total Net Capital (6,145,280) (1,534,330) (818,038) 718,292 7				(39,123)	(126,963)		[69.2%]
Total (6,145,280) (1,536,320) (818,028) 718,292			-	(74. 240)	6	-	
Net Capital (3,471,826) (761,704) (256,845) 504,839 Total Net Operating + Capital (4,958,873) (890,970) (570,735) 320,235 Rate Revenue 3,124,811 3,124,811 3,124,954 143 0.0% Opening Funding Surplus(Deficit) 1,840,009 1,840,009 1,812,805 (27,204) (1,5%)		9					(50.0%)
Total Net Operating + Capital (4.958,873) (890,970) (570,735) 320,235 Rate Revenue 3,124,811 3,124,811 3,124,954 143 0.0% Opening Funding Surplus(Deficit) 1,840,009 1,840,009 1,812,805 (27,204) (1.5%)		1	5-9-1-9-1-9	Education of the Control	200000000000000000000000000000000000000		
Rate Revenue 3,124,811 3,124,811 3,124,954 143 0.0% Opening Funding Surplus(Deficit) 1,840,009 1,840,009 1,812,805 (27,204) (1.5%)	The Capital	1	(3,412,826)	(vertice)	(230,843)	200,839	
Opening Funding Surplus(Deficit) 1,840,009 1,840,009 (27,204) (1.5%)	Total Net Operating + Capital		(4,958,873)	(890,970)	(570,735)	320,235	
Opening Funding Surplus(Deficit) 1,840,009 1,840,009 (27,204) (1.5%)	Pate Periodica	1	2 124 014	2 124 011	2 124 054	***	0.000
	opening runding surplus(belief)		1,840,009	1,840,009	1,812,805	(27,204)	(1.5%)
Closing Funding Surplus(Deficit) 3 5,947 4,073,850 4,367,024 293.174	Closing Funding Surplus(Deficit)	3	5,947	4,073,850	4,367,024	293,174	

2

Shire of Jerramungup STATEMENT OF FINANCIAL ACTIVITY (Statutory Reporting Program) For the Period Ended 30th September 2016

		1	YTD	YTD			
			Budget	Actual	Var.\$	Var. %	
		Revised Annual Budget	(a)	(b)	(b)-(x)	(b)-(a)/(b)	Vari
	Note	4			3	3	
Operating Revenues Governance	l	s o	\$	\$	\$	%	
General Purpose Funding	l	1,330,005	332,494	380,503	48,009	12.6%	A
Law, Order and Public Safety	1	158,004	55,749	78,317	22,568	28.8%	1
Health	1	130,004	0	2,523	2,523	100.0%	- 1
Education and Welfare	1	1,093	273	443	170	38.4%	
Housing	1	132,673	33,153	31,716	(1,437)	(4.5%)	
Community Amenities	l	396,511	326,818	339,629	12,811	3.0%	
Recreation and Culture	l	743,567	183,635	2,198	(181,437)	(8253.3%)	▼
Transport	l	1,921,083	480,269	465,049	(15,220)	(3.3%)	
Economic Services	l	91,068	22,752	5,556	(17,196)	(309.5%)	•
Other Property and Services		636,041	159,007	143,202	(15,805)	(11.0%)	•
Total (Excluding Rates	1	5,410,045	1,594,150	1,449,137	(145,013)		
Operating Expense	1	(244,450)		(00.004)			
Governance General Burners Funding	1	(241,458)	(60,330)	(96,821)	(16,491)	(37.7%)	+
General Purpose Funding Law, Order and Public Safety	1	(86,150) (643,924)	(21,528) (160,920)	(6,173) (85,355)	15,355 75,565	248.8% 88.5%	Ť
Health	1	(285,311)	(71,301)	(48,402)	75,565	47.3%	÷
Education and Welfare	1	(83,264)	(20,784)	(1,726)	19,058	1104.4%	Ť
Housing	1	(151,139)	(37,542)	(29,690)	7,852	26.4%	"
Community Amenities	l	(948,810)	(237,066)	(140,567)	96,499	68.6%	▼
Recreation and Culture	l	(638,233)	(159,375)	(97,649)	61,726	63.2%	▼
Transport	1	(2,801,159)	(700,215)	(304,169)	396,046	130.2%	▼
Economic Services	1	(156,476)	(39,105)	(33,370)	5,735	17.2%	
Other Property and Services	l	(582,522)	(145,527)	(546,509)	(400,982)	(73.4%)	A
Total	1	(6,618,445)	(1,653,693)	(1,390,430)	263,263		
Funding Balance Adjustment	l						.
Add back Depreciation		1,638,717	409,617	0	(409,617)	(100.0%)	X
Adjust (Profit)/Loss on Asset Disposal	10	(30,580)	(7,644)	27,392	35,036	127.9%	^
Movement in Provisions Accruals	J	0	0	56,375	56,375		
Net Operating (Ex. Rates Capital Revenues	1	199,737	342,430	142,474	(199,956)		
Proceeds from Disposal of Assets	10	295,000	73,750	65,300	(8,450)	(12.9%)	
Proceeds from New Debentures		350,000	87,500	0	(87,500)	(100.0%)	▼
Proceeds from Sale of Investments	1	0	0	0	0	,	
Proceeds from Advances	1	0	0	0	0		
Self-Supporting Loan Principal	1	0	0	0	0		
Transfer from Reserves	9	141,670	141,670	39,519	(102,151)	(258.5%)	▼
Tota		786,670	302,920	104,819	(196,101)		
Capital Expenses	l						
Land Held for Resale	l .	0	0	0	0		١. ١
Land and Buildings	10	(237,780)	(59,445)	(98,765)	(19,120)	(39.8%)	<u>*</u>
Plant and Equipment	10	(331,644)	(82,911)	(290,852)	(207,941)	(71.5%)	•
Furniture and Equipment Infrastructure Assets - Roads	10	(6,600) (2,915,402)	(1,650) (728,851)	(2,477) (94,677)	(827) 634,173	(33.4%) 669.8%	,
Infrastructure Assets - Roads Infrastructure Assets - Other	10	(2,191,843)	(728,851) (547,961)	(32,367)	534,173 515,594	1593.0%	Ϋ́
Purchase of Investments	20	(2,191,043)	(344,961)	(32,307)	515,594	2393.0%	
Repayment of Debentures	1	(156,493)	(39,123)	(126,963)	(87,840)	(69.2%)	A
Advances to Community Groups	1	0	0	0	0	,	
Transfer to Reserves	9	(305,518)	(76,380)	(171,927)	(95,547)	(55.6%)	A
Total	1	(6,145,280)	(1,536,320)	(818,028)	718,292		
Net Capital	1	(5,158,610)	(1,233,400)	(713,209)	520,191		
	1						
Total Net Operating + Capital		(4,958,873)	(890,970)	(570,735)	120,215		
Rate Revenue	1	3.124.811	3,124,811	3,124,954	143	0.0%	
Opening Funding Surplus(Deficit)	1	3,124,811	1,840,009	1,812,805	(27,204)	(1.5%)	
Opening Funding our prosperiors	1	2,000,009	2,040,009	1,812,803	(27,204)	[11.576]	
Closing Funding Surplus(Deficit)	3	5,947	4,073,850	4,367,024	293,174		
		200	45.0				

3

1. SIGNIFICANT ACCOUNTING POLICIES

The significant accounting policies which have been adopted in the preparation of this statement of financial activity are:

(a) Basis of Accounting This statement is a special purpose financial report, prepared in accordance with applicable Australian Australian Accounting Standards, other mandatory professional reporting requirements and the Local Government Act 1995 (as amended) and accompanying regulations (as amended).

(b) The Local Government Reporting Entity All Funds through which the Council controls resources to carry on its functions have been included in this

In the process of reporting on the local government as a single unit, all transactions and balances between those funds (for example, loans and transfers between Funds) have been eliminated.

All monies held in the Trust Fund are excluded from the statement, but a separate statement of those monies appears at Note 11.

(c) Rounding Off Figures All figures shown in this statement are rounded to the nearest dollar.

(d) Rates, Grants, Donations and Other Contributions. Rates, grants, donations and other contributions are recognised as revenues when the local government, obstains control over the assets comprising the contributions. Control over assets acquired from rates is obtained at the commencement of the rating period on, where earlier, upon receipt of the rates.

(e) Goods and Services Tax In accordance with recommended practice, revenues, expenses and assets capitalised are stated net of any GST recoverable. Receivables and payables are stated inclusive of applicable GST.

(9) Cash and Cash Equivalents Cash and cash equivalents comprise cash at bank and in hand and short-term deposits that are readily convertible to known amounts of cash and which are subject to an insignificant risk of changes in value.

For the purposes of the Cash Flow Statement, cash and cash equivalents consist of cash and cash equivalents as defined above, not of outstanding bank overdrafts. Bank overdrafts are included as short-term borrowings in current Babilities.

(g) Trade and Other Receivables. Trade receivables, which generally have 30 - 90 day terms, are recognised initially at fair value and subsequently measured at amortised cost using the effective interest rate method, less any allowance for uncollectible amounts.

Collectability of trade receivables is reviewed on an ongoing basis. Debts that are known to be uncollectable are written off when identified. An allowance for doubtful debts is raised when there is objective evidence that they self into be collectable.

1. SIGNIFICANT ACCOUNTING POLICIES (Continued)

General invectories are valued at the lower of cost and net realizable value. Net realizable value is the estimated selling price in the ordinary course of business less the estimated costs of completion and the estimated costs of necessary to make the sale.

Inventories held from trading are classified as current even if not expected to be realised in the next 12

Land Held for Resale

Land purchased for development and/or resale is valued at the lower of the cost and net realisable value

Cost includes the cost of acquisition, development and interest incurred on the financing of that land during

to development. Interest and holding charges incurred after development is complete are recognised as expenses.

Revenue arising from the sale of property is recognised in the operating statement as at the time of signing a binding contract of sale.

Land held for resale is classified as current except where it is held as non-current based on Council's intentions to release for sale.

(I) Fixed Assets

Flood Assets: All assets are initially recognised at cost. Cost is determined as the fair value of the assets given as consideration plus costs incidental to the acquisition. For assets acquired at no cost or for nominal consideration, cost is determined as fair value at the date of acquisition. The cost of non-current assets constructed by the local government incides the cost of all materials used in the construction, direct labour on the project and an appropriate proportion of variable and fixed overhead.

Certain asset classes may be revalued on a regular basis such that the carrying values are not materially different from fair value. Assets carried at fair value are to be revalued with sufficient regularity to ensure the carrying amount does not differ materially from that determined using fair value at reporting date.

(i) Depreciation of Non-Current Assets All non-current assets having a limited useful life are systematically depreciated over their useful lives in a manner which reflects the consumption of the future economic benefits embodied in those assets.

Depreciation is recognised on a straight-line basis, using rates which are reviewed each reporting period. Major depreciation rates and periods are:

Land	0%
Buildings	2%
Furniture and Internal Equipment:	15%
Computers and Computer Equipment	33%
Light Vehicles if replacement is due	
Annually	5%
Every second year	10%
More than every second year	15%
Light Plant	15%
Heavy Plant	10%
Freehold Land For Sale	0%

Sepled Roads and Streets

Clearing and Earthworks	0%
Pavement	2%
Seal	5%
Kerb	3%
Unsealed Roads	
Clearing and Earthworks	0%
Pavement	3%
Footpaths	2%
Drainage, Sewerage Fixtures	2%
Other Infrastructure	2%

1. SIGNIFICANT ACCOUNTING POLICIES (Continued)

(b) Trade and Other Payables.
Trade and other payables are carried at amortised cost. They represent liabilities for goods and services provided to the local government prior to the end of the financial year that are unpaid and arise when the Shire becomes obliged to make future payants in respect of the purchase of these pools and services. The amounts are unsecured and are usually paid within 30 days of recognition.

The provisions for employee benefits relates to amounts expected to be paid for long service leave, amoual leave, wages and salaries and are calculated as follows:

(i) Wages, Seleries, Annual Leave and Long Service Leave (Short-term Benefits). The provision for employees' benefits to wages, seleries, annual leave and long service leave expected to be settled within 12 moorths represents the amount the Shire has a present obligation to pay resulting from employees services provided to balance date. The provision has been calculated at nominal amounts based on remuneration rates the Shire expects to pay and includes related on-costs.

(ii) Annual Leave and Long Service Leave (Long-term Bereitts). The liability for long service leave is recognised in the provision for employee benefits and measured as the present value of expected future payments to be made in respect of services provided by employees up to the reporting date using the project unit credit method. Consideration is given to expected future wage and salary levels, experience of employee departures and periods of service. Expected future payments are discounted using market yields at the reporting date on national government bands with terms to maturity and currency that most has closely as possible, the estimated future cash outflow. Where the Shire does not have the unconditional right to defer settlement beyond 12 months, the liability is recognised as a current liability.

(m) Int

Interest-bearing Loans and Borrowings
All loans and borrowings are initially recognised at the fair value of the consideration received less directly attributable transaction costs.

After initial recognition, interest-bearing loans and borrowings are subsequently measured at amortised cost using the effective interest method. Fees paid on the establishment of loan facilities that are yield related are included as part of the carrying amount of the loans and borrowings.

Borrowings are classified as current liabilities unless the Council has an unconditional right to defer settlement of the liability for at least 12 months after the balance sheet date.

Borrowing Costs
Borrowing costs are recognised as an expense when incurred except where they are directly attributable
to the acquisition, construction or production of a qualifying asset. Where this is the case, they are
capitalised as part of the cost of the particular asset.

(n) Provisions

Provisions are recognised wher: The council has a present legal or constructive obligation as a result of past events; it is more likely than not that an outflow of resources sell be required to settle the obligation, and the amount has been reliably estimated. Provisions are not recognised for future operating losses.

Where there are a number of similar obligations, the likelihood that an outflow will be required in settler is determined by considering the class of obligations as a whole. A provision is recognized even if the likelihood of an outflow with respect to any one of item included in the same class of obligations may be

(e) Current and Non-Current Classification in the determination of whether an asset or liability is current or non-current, consideration is given to the time when each suset or liability in expected to be settled. The asset or liability is classified as current if it is expected to be settled within the next 12 months, being the Council's operational cycle. In the case of liabilities where Council does not have the succoditional right to defer settlement beyond 12 months, such as wested long service leave, the liability is classified as current even if not expected to be settled within the next 12 months, inventories held for trading are classified as current even if not expected to be realized in the next 12 months except for land held for resule where it is held as non current based on Council's intentions to release for sale.

1. SIGNIFICANT ACCOUNTING POLICIES (Continued)

(p) Nature or Type Classifications

Rates All rates levied under the Local Government Act 1993, includes general, differential, specific area rates, minimum rates, interim rates, back rates, en-gratia rates, less discounts offered. Exclude administration free, interest on instalments, interest on arream, service charges and severage rates.

Operating Grants, Subaldies and Contributions
Refer to all amounts received as grants, subsidies and contributions that are not non-operating grants.

Non-Operating Grants, Subsidies and Contributions
Amounts received specifically for the acquisition, construction of new or the upgrading of non-current assets paid to a local government, immspective of whether these amounts are received as capital grants, subsidies, contributions or donations.

Profit on Asset Disposal

Profit on the disposal of assets including gains on the disposal of long term investments.

Losses are disclosed under the expenditure classifications.

Fees and Charges
Revenues (other than service charges) from the use of facilities and charges made for local government
services, sewerage rates, certails, him charges, fee for service, photocopying charges, licentes, sale
of goods or information, fines, penalties and administration fees. Local governments may wish to disclose
more detail such as rubbish collection fees, neetal of property, fines and penalties, other fees and charges.

Service Charges

Service charges imposed under Division 6 of Part 6 of the Local Government Act 1995. Regulation 54 of the Local Government (Pirancial Management) Regulations 1996 identifies these are tolevisor and radio broadcasting, underground electricity and neighbourhood surveillance services. Dockade rubbish removal charges. Interest and other terms of a similar nature received from bank and investment accounts, interest on rate arrears and interest on debton.

leberest Earnings Interest and other items of a similar nature received from bank and investment accounts, interest on rate instalments, interest on rate arream and interest on debtors.

Other Revenue, I income
Other revenue, which can not be classified under the above headings, includes dividends, discounts, rebates etc.

Employee Costs.

All costs associate with the employment of person such as salaries, wages, allowances, benefits such as whice and housing, superannuation, employment expenses, removal expenses, relocation expenses, worker's compensation insurance, training costs, conferences, safety expenses, medical examinations, fringe benefit too, etc.

Materials and Contracts
All expenditures on materials, supplies and contracts not classified under other headings. These include supply of goods and materials, legal expenses, consultancy, maintenance agreements, communication expenses, advertising expenses, membernisp, periodicals, publications, hire expenses, rental, leases, postage and freight etc. Local governments may wish to disclose more detail such as contract services, consultancy, information technology, certail or lesse expenditures.

Utilities (Gas, Dectricity, Water, etc.)
Expenditures made to the respective agencies for the provision of power, gas or water. Exclude expenditures incurred for the reinstatement of madwork on behalf of these agencies.

1. SIGNIFICANT ACCOUNTING POLICIES (Continued)

(q) Nature or Type Classifications (Continued)

Insurance
All insurance other than worker's compensation and health benefit insurance included as a cost of

Lots on asset disposal Lots on the disposal of fixed assets.

Depreciation on non-current assets
Depreciation expense raised on all classes of assets.

Interest expenses
Interest and other costs of finance paid, including costs of finance for ioan debentures, overdraft accommodation and refinancing expenses.

Other expenditure
Statutory fees, taxes, provision for bad debts, member's fees or levies including WA fire Erigade
Levy and State taxes. Donetions and subsidies made to community groups.

(r) Statement of Objectives

In order to discharge its responsibilities to the community, the Council has developed a set of operational and financial objectives. These objectives have been established both on an overall basis and for each of its broad activities/programs.

Council operations as disclosed in this statement encompass the following service orientated activities/programs:

GOVERNANCE

GOVERNANCE
Administration and operation of facilities and services to members of Council, other costs that relate
to tasks of assisting elected members and ratepayers on matters which do not concern specific
Council services. In accordance with legislation changes effective July 1997 general administration
costs have been allocated to the various programmes of Council to reflect the true costs of the
associated services.

GENERAL PURPOSE FUNDING

Rates, general purpose government grants, interest revenue and allocated administration costs associated with general purpose funding.

LAW, ORDER, PUBLIC SAFETY
Supervision of various local laws, fire prevention, emergency services and animal control.
Requirements that Council carries out by statute.

HEALTHFood quality and pest control, maintenance and contributions to health services and facilities.

1. SIGNIFICANT ACCOUNTING POLICIES (Continued)

(r) STATEMENT OF OBJECTIVE (Continued)

EDUCATION AND WELFARE
Provision and maintenance of retirement units in Bremer Bay and Jerramungup, assisting
Southern AgCare Services. Assistance to pre-school facilities as well as local primary and
high schools

HOUSINGThe provision and maintenance of housing to both staff and private residents.

COMMUNITY AMENITIES
Rubbish collection services, maintenance of refuse sites, sewerage maintenance in Jerramungup control and coordination of cemetaries, administration of Town Planning Scheme, coastal reserves and other environmental services

RECREATION AND CULTURE

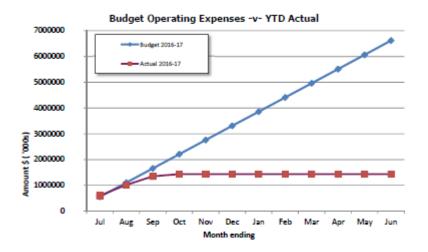
Maintenance and administration of halls, sporting complexes, resources centres, libraries
Bremer Bay Youth Camp, parks and gardens and broadcasting services.

TRANSPORTConstruction and maintenance of roads, drainage works, footpaths, parking facilities, traffic facilities townscapes and airstrips.

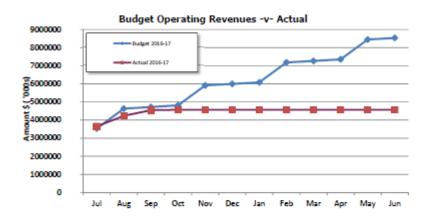
ECONOMIC SERVICESThe regulation and provision of tourism, area promotion, building control, saleyards noxious weeds, vermin control and water supply including standpipes.

OTHER PROPERTY & SERVICES
Private works operations, plant maintenance and operation costs.
Police Licensing and other non classified items.

Note 2 - Graphical Representation - Source Statement of Financial Activity

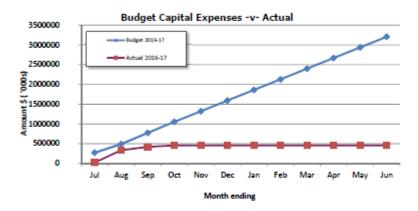


Comments/Notes - Operating Expenses



Comments/Notes - Operating Revenues

Note 2 - Graphical Representation - Source Statement of Financial Activity



Comments/Notes - Capital Expenses

Note 3: NET CURRENT FUNDING POSITION

Current Assets
Cash Unrestricted
Cash Restricted
Investments
Receivables - Rates and Rubi

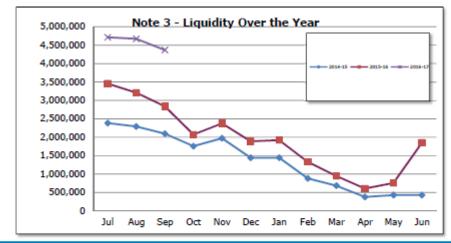
Receivables - Rates and Rubbish Receivables - Other Inventories

Less: Current Liabilities

Payables Provisions

Less: Cash Restricted Add Back - Non Cash Provisions Accruals Net Current Funding Position

	Positive	=Surplus (Negative	=Deficit)
		2016-17	
	This Period	Last Period	Opening Balance
	\$	\$	\$
	1,472,143	457,146	457,146
	1,325,622	1,193,165	1,193,165
	1,699,386	1,696,383	1,696,383
	1,277,117	52,361	52,361
	35,273	102,357	102,357
	54,052	31,982	31,982
	5,863,593	3,533,393	3,533,393
	(170,948)	(527,424)	(527,424)
	(287,428)	(287,428)	(287,428)
	(458,376)	(814,852)	(814,852)
	(1,325,622)	(1,193,165)	(1,193,165)
	287,428	287,428	287,428
1	4,367,024	1,812,805	1,812,805



Comments - Net Current Funding Position

Note 4: CASH AND INVESTMENTS

		Interest Rate	Unrestricted \$	Restricted \$	Trust \$	Invest \$	Total Amount \$	Institution
(a)	Cash Deposits							
	Muni Fund	1.75%	1,471,743				1,471,743	Bankwest
	Till / Petty Cash	0.00%	400				400	
	Committed Funds	1.35%		14,829			14,829	Bankwest
(b)	Term Deposits							
	Reserves Term Deposit	2.70%		500,000			500,000	Bankwest
	Muni Cash Deposit						0	Bankwest
(c)	Investments							
	Investment Account	1.35%				1,699,386	1,699,386	WA Treasury
	Reserves Cash A/c	1.35%		810,792			810,792	Bankwest
	Total		1,472,143	1,325,622	0	1,699,386	4,497,151	

Comments/Notes - Investments \$500,000 transferred to term deposit matures 24/01/2017

Note: MAIOR VARIANCES

Note: Where material variance is caused by timing differences between actual and budgeted expenditure or income a comment is generally not provided.

5.1 OPERATING REVENUE (EXCLUDING RATES)

5.1.1 GRANTS, SUBSIDIES AND CONTRIBUTIONS

liming difference, first payment of FAGS grants has been received and funding from DFES for the BRPC position.

5.1.2 PROFIT ON ASSET DISPOSAL

Increase in traver planning and environmental health services fees and charges 5.1.7 INTEREST EARNINGS

Variance due to low interest rates 5.1.8 OTHER REVENUE

5.2 OPERATING EXPENSES

5.2.1 EMPLOYEE COSTS

5.2.2 MATERIAL AND CONTRACTS

Timing difference

5.2.3 UTILITY CHARGES

5.2.4 DEPRECIATION (NON CURRENT ASSETS)
Timing due to finalisation of Far Value Transactions being currently processed. Depreciation will be accounted for after this has been signed off by Auditors.

5.2.5 INTEREST EXPENSES
30th June Interest accrated journals have been entered and then reversed 1st July this creates a negetive. This will not off when principal payments are made in September.
5.2.6 INSURANCE EXPENSES

Insurance instalment has been paid for Scheme and Non-Scheme policies 5.2.7 LOSS ON ASSET DISPOSAL

5.2.7 LOSS ON ASSET DOPOSAL.
Thining difference at this stage, sale of old depot has not occurred. The Shire will auction/tender the Tenez once the welk
trail project has been completed, the Exawator will be auctioned within the next month. The Ariero ride on mower had
passed its useful life to no next book value recorded. DFES, Needibup BFB truck disposed of to DFES when received new
truck required to bring in the value of the truck even though no consideration received
5.2.8 OTHER EXPENDITURE
Administration allocations have not been run also increased Department of Transport payments.

Note 5: MAJOR VARIANCES

Note: Where material variance is caused by timing differences between actual and budgeted expenditure or income a comment is generally not provided.

5.3 CAPITAL REVENUE

5.3.1 GRANTS, SUBSIDIES AND CONTRIBUTIONS

5.3.1 GRANTS, SUBSIDES AND CONTRIBUTIONS
\$1.866 million received in 15/16 for the second stage of the Bremer Bay Town Centre and the shared-use trail projects.
1st quarter of Roads to Recovery funding has been received.
5.3.2 PROCEEDS FROM DISPOSAL OF ASSETS
Shire did not budget for the trade of the Ariens Ride on Mower there is no net book value recorded as the asset had

passed it's useful life. 5.3.3 PROCEEDS FROM NEW DEBENTURES

5.3.4 PROCEEDS FROM SALE OF INVESTMENT

5.3.7 TRANSFER FROM RESERVES (RESTRICTED ASSETS)
Transfer from Community Recreation Reserve for the Bremer Bay Bowling Green Project has occurred.

5.4 CAPITAL EXPENSES

5.4.1 LAND HELD FOR RESALE

5.4.2 LAND AND BUILDINGS

2 Coral Sea Rd was over budget as the plumbing pipes had to be replaced in the bathroom before renovating 5.4.3 PLANT AND EQUIPMENT

3.4.3 PUBLISHED POST Track Loader and the Slasher/Mower came in over budget however this is no impact on the budget as the purchase of the new Backhoe Loader was \$15,000 under budget 5.4.4 PURNITURE AND EQUIPMENT

Timing difference 5.4.5 INFRASTRUCTURE ASSETS - ROADS

S.4.6 INFRASTRUCTURE ASSETS - OTHER Millers Point/House Beach projects are carried over from 15-16. Millers Point project has been completed, House Beach project has been delayed due to weather conditions.
S.4.7 PURCHASES OF INVESTMENT

5.4.8 REPAYMENT OF DEBENTURES

5.4.9 ADVANCES TO COMMUNITY GROUPS

S.4.10 TRANSFER TO RESERVES (RESTRICTED ASSETS)
No transfers to Reserves has occurred this quarter, timing difference at this stage.

5.5.1 RATE REVENUE YTD Actual shows full rates raised 5.5.2 OPENING FUNDING SURPLUS(DEFICIT)

Note 6: OUT OF BUDGET EXPENSE APPROVALS

Expense authorisations outside of original budget. Surplus/(Deficit)

	Description	Council Resolution	Classification	No Change - (Non Cash Items) Adjust.	Increase in Available Cash	Decrease in Available Cash	Amended Budget Running Balance
	Budget Adoption			Š	\$	\$	\$ 5,94
Closing Funding	Surplus (Deficit)			0	0	0	

Note 7: RECEIVABLES Receivables -General Total Current 30 Days 60 Days 90+Days Receivables - Rates and Rubbish Excluding GST Receivable \$ \$ \$ \$ \$ \$ 6,842 1,421 450 1,888 12,601 2016-17 \$ 79,470 79,470 Total Outstanding Rates, Rubbish Charges Levied this year 3,449,321 3,449,321 (2,251,675 (2,235,857 ounts shown above include GST (where applicable) Equals Current Outstanding 1,211,46 1,277,117 1,277,117 Net Rates Collectable % Collected 63.81% Receivables - General Note 7 - Rates \$ Outstanding 4,000,000 3,500,000 3,000,000 2,500,000 **45** 2,000,000 1,000,000 500,000 Jul Aug Sep Oct Nov Dec Jan Feb Mar Apr May Jun Comments/Notes - Receivables Rates and Rubbish

Shine of Jerramungup MOTES TO THE STATEMENT OF FINANCIAL ACTIVITY For the Bodod Stoled WITH Sentencine 1974

Note & GRANTS AND CONTRIBUTION

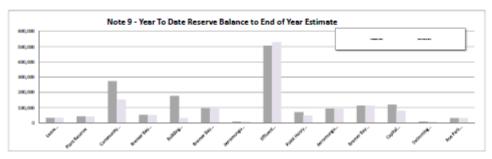
Program/Details	Provider		2016-17	Verlations	Revised	Reco	up Status
•			Budget	Additions	Grant	Received	Not Received
		Especial Date of Recept		(Deletions)			
INSKAL PURPOSE FUNDING			\$	\$	\$	\$	\$
MINIOL PURPOSE FUNDING		September,					
Grants Commission Grant Re-celevid - General	WA Strants Commission	December, February, May	-\$606,681.00		(606,681)	(152,425)	854.1
		September, December,					
Grants Commission Grant Re-celled - Floads	WW. Strants Commission	February, May	-\$590,000.00		(190,000)	(148,023)	(665,)
Other General Purpose funding regrited MILLERS POINT CONTRIBUTION	Cooperative Bulk Handling Owners of Shacks	July July	-\$45,729.04 \$0.00		(86,729)	0	(46,
OVERNANCE							
AW, ORDER, PUBLIC SAPETY							
		August, October,					
ESI. Operating grant	OFES - ESI, Operating Snant	January, April	-\$29,745.00		(29,745)	0	(29,)
Income Relating to File Prevention	DHS- SMC-Point Henry Hazard	September	-\$27,175.00		(27,176)	0	(27)
Income Relating to Fite Prevention	SEMC- Point Henry Hazard Management Strategy	September	-\$6,000.00		(6,000)	0	867
CESM Contributions	DHS - RRPC Position	December, March June	-954,013.00		(64,053)	(64,018)	
FESAbushire admin lee grant	DHS	September	-\$4,000.00		(4,000)	0	64.
OTHER INCOME- FIRE AND EMERGENCY SERVICES			\$0.00			0	
MALTIN							
Income Relating to Other He atth	Health Services	Moethly	\$0.00	(348)	(144)	(146)	
DUCATION AND WILFARE Income Relating to Care of Families & Children		Monthly	\$0.00	(463)	(641)	(44)	
OMMUNITY AMENITES							
Income Relating to Protection Of Environment Income Relating to Town Planning & Regional Development Income Relating to Town Planning & Regional Development	Dept of fransport annual water contribution -Fisheries	November	-\$500.00 -\$15,200.00 \$0.00	(2,387)	(2,687) (16,220) (791)	(2,687) 0 (791)	(96.
Income Relating to Other Rects allon & Sport	CSR - Swimming Pool Grant	November	-\$37,000.00		(912,0000)		(82)
Income Relating to Other Recordion & Sport	USA - Swimming Pour Grant	November	\$0.00	(1,818)	(1,818)	(1,818)	(82)
Kida Sport payments MASPORT	Odeport		\$0.00		•	0	
Income Relating to Sitreta, Roads, Gridges & Depot Maintenance	Lease		-95,144.00		(6,144)	0	16.
Grant - MFWA Direct	MRWA		-\$139,001.00		(189,801)	0	(189,
MRWA- Flood damage	WINDRA	December - June	-\$507,000.00		(907,800)	0	ner,
Grant - MRWA Project	MRWII.	September, October, January	-\$550,000.00		(160,000)	(230,000)	(800)
		September, December,					
Grant - Roads to Recovery		March, June	-\$649,784.00	(296,364)	(886,168)	(286,864)	(649,
CONDINIC SHAVES							
Income Relating to Tourtern & Area Promotion	Tourism WA - Campsite Project Millers & House	Oxtober	-\$48,000.00		(68,000)	6	(48)
THER PROPERTY & SHRVICKS						1	
Private Works Income	MRWA	Infrequent	\$0.00	(26,500)	(26,500)	(16,500)	
Income Relating to Public Works Overheads Workers Compensation Relimburgements	Provision LGS	Infrequent Infrequent	\$0.00 \$0.00	(6,629)	(6,624) (18,217)	(6,628) (18,217)	
DESEL FUEL PERATE		Munthly through	50.00	(10,377)	(10,277)	(10,277)	
Income relating to Administration		October	\$0.00	(3.176)	(2,176)	(2,170)	
-		October	\$4.00	μ.1/k)	(1),176	[2,136]	
DTALS	1	1 1	(0.034,004)	(300,346)	(8,490,186)	(890,500)	(1.79)

Comments - Grants and Contributions

Shine of Automorphy NOTES TO THE STATEMENT OF FINANCIAL ACTIVITY

Note & Cash Resked Reserve

Name	Opening Balance	Budget Interest Sarred	Actual Interest	Budget Transfers in	Actual Transfers in	Budget Transfers Out (-	Actual Transfers Out (-)	Transfer out Reference	Budget Goding Balanca	Actual YTO Closing Balance
Leave Reserve Plant Reserve	32,804 41,242	5 628 786	8 82 103	\$	*	\$	*	Bremer Bay Bowling Green	\$ 89,627 62,036	32,806 41,344
Community Recreation Reserve Bremer Bay Youth Camp Reserve Building Reserve Bremer Bay Retirement Units Reserve	111,647 51,075 31,420 94,460	2,131 970 587 1,796	250 127 78 236	80,622 345,000	80,632	80,000		CSRFF project & State Park Project	274,890 52,045 177,025 96,268	153,000 51,202 31,506 94,703
Serramungup Entertainment Centre Rei Effluent Reserve	8,328 471,618 25,954	158 8,961 267	1,177 44	26,227				Expenditure on Point Henry Fire Mitigation	8,486 506,806	8,349 529,539 47,668
Point Henry Fire Levy Reserve Berramungup Retirement Units Reserve Bremer Bay Bost Ramp Reserve Capital Works Reserve Swimming Pool Reserve	92,029 111,710 77,756 7,951	1,749 2,122 1,834 151	230 279 194 20	21,670	25,810	21,670		Coral Sea Road	99,776 119,892 119,070 8,100	92,259 111,909 77,950 7,971
Roe Park Reserve	20,374	21,996	51 1,890	10,000	10,000	141,476	(89,509)		80,761 5,825,579	30,425



Note 10: CARTAL DISPOSALS AND ACCUISITION

Profit Loss of	Accest Pilemonal			Current Budget Replacement			
Net Book Value		Profit (Loss)	Disposals	Badget	Actual	Varience	
\$	\$	\$		\$	*	\$	
58,000	45,454	(7,546)	JP00 - Prado	3,000	6,969	3,969	
38,000			JP 0035- Kluger	3,000	0	(3,000)	
60,074 83,346			Terex PT-50 Post Track Loader	51,644	0	(51,544)	
83,346			Sale of Old Shire Depot	0	0	0	
30,000			Exceptator	115,000	0	(115,000)	
0	38,045	(18,045)	Neediup Fire Truck	0	0	0	
0	1,801	(1,901)	Arienz Ride on Mower	o o	0	0	
264,420	65,300	(27,392)	Totals	172,644	6,969	(165,675)	

Comments - Capital Disposa

	Contributions	information			Current Budget				
				Summary Acquisitions					
Grants	Received	Borowine	Total		Budest	Actual	Variance		
\$	\$	\$	\$		\$	\$	\$		
- 1				Property, Plant & Equipment	1 1	- 1	- 1		
0	39,519	0	39,519	Land and Buildings	237,780	98,765	(139,015)		
0	0	0	0	Plant & Property	331,644	290,852	[40,792]		
0	0	0	0	Furniture & Equipment	6,600	2,477	(4,123)		
				Infradructure	1 1		- 1		
1,470,000	0	0	1,470,000	Roadworks	2,915,402	94,677	(3,442,143)		
0	0	0	0	Drainage	0	0	0		
0	0	0	0	Bridges	0	0			
0	40,000	0	40,000	Footpath & Cycleways	316,793	11,713	(305,080) (1,854,396)		
30,000	0	0	30,000	Parks, Gardens & Reserves	1,875,050	20,654	(1,854,396)		
0	0	0	0	Airports	0	0	0		
0	0	0	0	Sewerage	0	0	0		
0	0	0	0	Other infrastructure	0	0	0		
1,500,000	79,519	6	1,579,519	Totals	5,683,269	519,130	(4,785,548)		

Comments - Capital Acquisition

Shine of Jertamongup MOTES TO THE STATEMENT OF FINANCIAL ACTIVITY

Note 10: CAPITAL DISPOSALS AND ACQUISITION

	Contrib	utions			Current Budget This Year			
				Land & Buildings				
Grants	Received	Borowing	Total		Badget	Actual	Variance	
\$	ş	ş	\$		\$	\$	\$	
			0	Collins Steet Units Buildings And Improvements	3,000	0	(3,000	
			0	4 Danick Street Improvements	19,582	20,570	988	
			0	9 Danick Street Improvements	27,000	0	(27,000	
			0	2 Corel Sea Road Building And Improvements	24,000	27,750	3,79	
			0	Administration Building And Improvements	29,000	0	(29,000	
			0	Gairdner Hall Kitchen Gelling Repair	3,000	3,000		
			0	Jerramangup Entertainment Gentre Building And Impe	7,444	5,413	(2,031	
			0	37 Damick Street Building And Improvement	4,300	0	(4,200	
			0	Jerramungup Depot Building Improvement	27,020	0	(27,020	
			0	Paperbarks Abultions	50,000	6	(50,000	
	39,519		39,519	Sermer Bay Sowling Green	29,094	39,520	10,48	
			0	Shed - 29 Derrick Street	14,500	2,511	(11.986	
	39,519	0	29,529	Totals	217,780	98,765	(139,015	

	Contril	intions		Plant & Equipment	Current Budget This Year				
Grants	Reserved	Borowing	Total	Plant & Equipment	Budget	Actual	Variance (Under)Over		
\$	\$	\$	\$		\$	\$	\$	П	
			0	Ced Vehicle	53,000	52,428	(577)	•	
			0	Doso Vehicle	35,000	0	(35,000)	•	
			0	Sackhoe Loader	150,000	135,000	(15,000)	•	
			0	Terex P460 Post Track Loader	84,644	98,339	8,695	•	
			0	Starte r'Mover	9,000	10,090	1,090		
	0	0	ė.	Totals	331,644	290,852	[40,792]		

					Current Budget			
Contributions				Furniture & Equipment	Variance			
Grants	Reserved	Borowing	Yotal		Budget	Actual	(Under)Over	
\$	\$	\$	\$		\$	\$	\$	
			0	Upgrade Library Computer	1,600	0	(1,600) T	
			0	New Server Computer Network	5,000	2,477	(2,529)	
	6	6	ů.	Totals	6,600	2,477	(4,123)	

					Correct Budget This Year		
Contributions				Roads	Variance Variance		
Grants	Reserved	Borowing	Yotal		Budget	Actual	(Linder)Over
\$	\$	\$	\$		\$	\$	\$
			0	Rabbit Proof Fends Road	115,360	0	(115,860)
			0	Marrigarup West	115,000	0	(115,000)
			0	Sorevood-Ongerup	115,000	41,899	(78,101)
			0	Brook Road	115,014	221	(114,793)
			0	White Trail Road	40,000	0	[40,000]
			0	Sermer Bay Town Centre Construction	835,700	1,428	(884,277)
			0	Memorial Rd'Jmp Gnp Intersection Ray Approval	60,000	0	(80,000)
180,000			180,000	Gairdner South Road - Regional Road Group	214,700	0	(254,700)
240,000			240,000	Lake Magerta Road - Regional Road Group	225,000	20,141	(304,859)
90,000			90,000	Sorden - Sorevood Road	92,326	0	(92,326)
90,000			90,000	Neediup North Road	81,000	0	(81,000)
180,000			180,000	Devits Greek Road	174,398	29,613	(144,785)
200,000			200,000	Jerramungup North Road	202,358	0	(302,858)
130,000			130,000	Meechi Road	150,963	1,380	(149,583)
260,000			260,000	Jacup North Road	278,580	2,650	(270,930)
100,000			100,000	Paperbarks Park Development	105,008	0	(105,003)
1,470,000	0	0	1,470,000	Totals	2,915,402	94,677	(2,442,142)

	Control	and the same			Current Budget		
Grants		Borowine	Yotal	Footpaths & Cycleways	Barbar	Actual	Variance Elinder(Over
\$	S	\$	\$		\$	\$	\$
0			0	Trail - White Trail Road To Point Henry Road	245,000	11,713	(233,287)
	40,000		40,000	Footpath Coral Sea Road	59,793	0	(59,793)
			0	Server Say Footbridge Replacement	12,000	0	(12,000) ▼
	40,000	6	40,000	Totals	316,793	11,713	(905,090)

Shire of Jersenungup NOTES TO THE STATEMENT OF FINANCIAL ACTIVITY FOR the Indeed Ended 20th Section 2005

Note 10: CARTAL DISPOSALS AND ACCUISITION

					Current Badget			
	Contributions			Parks, Gardens & Reserves	This Year			
Grants	Received	Borowing	Total	Parks, Gardens & Reserves	Budget	Actual	Variance (Linder)Over	
\$	\$	\$	\$		*	*	\$	
			0	Paperbarka Redevelopment	200,000	0	(200,000)	
15,000			15,000	Millers Point Tollet Facility	15,000	20,654	5,654	
15,000			15,000	House Seach campalls upgrads project	15,000	0	(15,000)	
				Server Bay Civic Square Construction	1,123,050	0	(1,123,050)	
			0	Seamer Bay Skale Park	522,000	0	(\$22,000)	
30,000	0	0	30,000	Totals	1,875,050	20,654	[1,854,396]	

Note 11: TRUST FUND

Funds held at balance date over which the Shire has no control and which are not included in this statement are as follows:

	Description	Opening Balance 1-Jul-16	Amount Received	Amount Paid	Closing Balance 30-Jun-17
		\$	\$	\$	\$
210012	Trust Building bonds Receipts	24,000	12,000	12,000	24,000
210011	Trust Key Bonds Receipts	530	360	380	510
210013	Trust Housing bonds Receipts	640	1,380	1,380	640
210014	Trust Developer fees & bonds Receipts	56,228	1,140	0	57,368
210017	Trust Other bonds Receipts	1,170	820	820	1,170
210015	Trust Hall and Shire bonds Receipts	0	50	50	0
992113	FOOTPATH BONDS	0	0	0	0
210019	Trust Waste Management Funds	1,772,397	25,023	31,301	1,766,119
210020	Trust Regional Waste Management Funds	3,176,095	56,219	48,038	3,184,277
210016	Trust BB community funds Receipts	5,327	5,327	2,179	8,475
		5,036,388	102,319	96,148	5,042,559

SUBMISSION TO: Finance AGENDA REFERENCE: 10.2.3

SUBJECT: 20 Coral Sea Road, Jerramungup

LOCATION/ADDRESS:

NAME OF APPLICANT: N/A

AUTHOR: Charmaine Solomon

DISCLOSURE OF ANY INTEREST: Nil

DATE OF REPORT: 13th October 2016

SUMMARY

This item is to seek Council's approval to shift unspent funds identified for building projects in the 2016/17 budget to complete maintenance and upgrade works at 20 Coral Sea Road, Jerramungup as the property has recently became vacant.

ATTACHMENT

Attachment 1-.2.3 - Asset Acquisitions 2016/17

BACKGROUND

20 Coral Sea Road, Jerramungup has been tenanted since January 2012 the house has now become vacant and an inspection has been carried out. The inspection has identified some urgent maintenance in the form of painting and an upgrade required to the kitchen and bathroom vanity before the property can be rented.

When the previous tenant moved into the property in 2012 it was identified that the house required painting internally. The Shire decided to hold off on these works until the house became vacant, there are no records advising when this property was last painted internally. The kitchen cupboards and bathroom vanity are also in poor condition which require replacing.

CONSULTATION

Executive Staff Building Officer

COMMENT

In the 2016/17 budget a \$10,000 provision was made to replace the pipes from the Jerramungup Depot toilets to the septic tank. Kings Plumbing was engaged to do these works. Before the pipes were removed a camera was placed down the pipeline and it was discovered that a tree root was piercing through a pipe. Kings Plumbing then removed the tree root and replaced the pipe affected. Shire staff also removed the tree that caused the damage to the pipe so the issue would not arise again. Total works for this project only came in at \$1436 a saving of \$8564.

A \$12,000 provision has also been made in the 2016/17 budget to enclose and pave the patio floor at 8 Derrick Street, Jerramungup. It is recommended that this project

be put on hold and completed in-house at a later stage to allow the works to be carried out at 20 Coral Sea Road, Jerramungup.

Quotes have been sought for the painting, kitchen replacement and bathroom vanity and tapware verbal estimates are in the vicinity of \$17,800.

STATUTORY REQUIREMENTS

Nil

STRATEGIC IMPLICATIONS

This item relates to the following component from the Shire of Jerramungup Community Plan 2016 - 2026;

Aspiration 2.2.8: Increased housing availability options (ownership, rentals, workers accommodation).

FINANCIAL IMPLICATIONS

Nil, total costs of works required at 20 Coral Sea Road is budgeted at \$17,800 which can be offset with the remaining unspent funds from A610- Jerramungup Depot and A26 – 8 Derrick Street.

A610-Jerramungup Depot: Replace pipes to septic system; this project is now completed well under budget with \$8564 unspent.

A26-8 Derrick Street: Enclose patio and pave floor; this project has not yet commenced. \$12,000 was identified for this project.

Total works to be carried out:

- Paint internal \$7,500
- Replace kitchen cupboards and splashback \$8,700
- Replace bathroom vanity and tapware \$1,600

WORKFORCE IMPLICATIONS

Nil, the works will be completed by Contractors.

POLICY IMPLICATIONS

Nil

VOTING REQUIREMENTS

Simple Majority


RECOMMENDATION

That Council resolve to reallocate \$17,800 of unspent funds from building projects A610 and A26 as identified in the 2016/2017 budget to complete maintenance and upgrade works at 20 Coral Sea Road, Jerramungup.

OC161005 Moved Cr Iffla / Seconded Cr Parsons

That Council resolve to reallocate \$17,800 of unspent funds from building projects A610 and A26 as identified in the 2016/2017 budget to complete maintenance and upgrade works at 20 Coral Sea Road, Jerramungup.

Carried 6-0



SUBMISSION TO: Administration

AGENDA REFERENCE: 10.4.1

SUBJECT: Rates Write-Off

LOCATION/ADDRESS: Lot E70/03747, Lot E70/03748 and

Lot E70/03749

AUTHOR: Charmaine Solomon

DISCLOSURE OF ANY INTEREST: Nil

DATE OF REPORT: 12th October 2016

SUMMARY

This agenda discusses the proposal to write off rates owed for 3 mining tenements as the mining tenement death occurred 10th February 2015. Golden Mining Australia Pty Ltd who was the tenement holder is now deregistered.

ATTACHMENT

Attachment 10.4.1 - Application for Mining Tenement

BACKGROUND

On the 24th February 2010 the Shire was advised that an application for Exploration Licence(s) 70/3747, 70/3748 and 70/3749 was registered on the 30th November 2009 which fell within the Shire of Jerramungup. The Shire then imposed minimum rates UV – Mining Tenements.

In the 2014/15 financial year the Shire received the first rate instalment payment on the 4th September 2014 for all three (3) assessments; A1605273, A1605287 and A1605291 no further payments were received after this date.

On the 12th March 2015 the Shire received a mining tenement schedule from Landgate advising that a mining tenement death occurred on the 10th February 2015. The Shire then raised interim notices adjusting the final balance of the annual rates for all 3 assessments which was carried out on the 19th March 2015.

CONSULTATION

CS Legal

COMMENT

It is recommended that due to the balances outstanding versus the costs associated with further investigation into this account that the best approach is to write the debt off. There is also a low chance of successful collection even if this account is sent to debt collectors as the company is now deregistered.

Under the Local Government Act 1995 Council can resolve to write off any amount of money, which is owed to them and it is recommended that this power be used in this instance.

STATUTORY REQUIREMENTS

Local Government Act 1995

6.12. Power to defer, grant discounts, waive or write off debts

- (1) Subject to subsection (2) and any other written law, a local government may
 - (a) When adopting the annual budget, grant a discount or other incentive for the early payment of any amount of money;
 - (b) Waive or grant concessions in relation to any amount of money; or
 - (c) Write off any amount of money, which is owed to the local government.

STRATEGIC IMPLICATIONS

Nil

FINANCIAL IMPLICATIONS

The outstanding rates for the mining tenements are;

- A1605273 (Lot E70/03747) Total arrears \$118.35 as at 12th October 2016
- A1605287 (Lot E70/03748) Total arrears \$118.35 as at 12th October 2016
- A1605291 (Lot E70/03749) Total arrears \$118.35 as at 12th October 2016

Rates write-off totalling \$355.05.

POLICY IMPLICATIONS

FINANCE POLICY 2 Rates and Accounts Collection

1.1 Policy Purpose

The purpose of this policy is to provide Council staff with guidelines for the collection of outstanding debts owed to Council.

1.2 Policy Objectives

- To provide consistency and equal treatment in the collection of outstanding rates and sundry debtors.
- To provide the community with information on how Council staff are instructed to collect outstanding rates and sundry debtors.
- To formalise the process for entering into a payment arrangement to pay off outstanding debts owing to Council.

2.1 Policy

It is Council policy that the following procedure shall apply for the collection of unpaid debts:

UNPAID AND OVERDUE RATES

- 1. Where rates remain outstanding 14 days after the due date shown on the Rate Notice, and the ratepayer has NOT elected to pay by the 2 or 4 installment option, a Final Notice shall be issued requesting full payment within 14 days.
- 2. Rates remaining unpaid after the expiry date shown on the Final Notice will result in a Letter of Demand sent to the ratepayer.
- **3.** Where payment still remains outstanding despite the issue of a Letter of Demand and the ratepayer has not entered into a payment arrangement a General Procedure Claim will be issued for recovery.
- **4.** Where a claim has been issued and served and remains unsatisfied, action will be taken to pursue that Claim by whatever means, through Council's solicitors or collection agency as the case may be, to secure payment of the debt.
- **5.** Following the issue of a Claim and addition of legal costs, a reasonable offer to enter into a payment agreement, will not be refused.
- **6.** Legal proceedings will continue until payment of rates imposed is secured. This includes the issue of a Property Seizure and Sale Order (PSSO) against goods AND land if necessary.
- **7.** If a Property Seizure and Sale Order against land is proposed to collect outstanding rates due on a property where the owner resides, approval of Council shall be obtained before the PSSO is lodged.
- **8.** PSSOs against land will be used to collect outstanding amounts in respect to investment properties without a requirement that these be referred to Council.
- 9. In cases where the owner of a leased or rented property on which rates are outstanding cannot be located, or refuses to settle rates owed, notice will be served on the lessee under the provisions of section 6.60 of the Local Government Act 1995, requiring the lessee to pay to Council the rent due under the lease/tenancy agreement as it becomes due, until the amount in arrears has been fully paid.

VOTING REQUIREMENTS

Absolute Majority

RECOMMENDATION

That Council resolve to:

1. Write off the outstanding debts associated with rates raised in the 2014/15 financial year for mining tenements E70/03747, E70/03748 and E70/03749 and record the expense totalling \$355.05 as a provision for doubtful debit in Council's finances.

OC161006 Moved Cr Daniel / Seconded Cr Bailey

That Council resolve to:

1. Write off the outstanding debts associated with rates raised in the 2014/15 financial year for mining tenements E70/03747, E70/03748 and E70/03749 and record the expense totalling \$355.05 as a provision for doubtful debit in Council's finances.

Carried by Absolute Majority 6-0

SUBMISSION TO: Administration

AGENDA REFERENCE: 10.4.2

SUBJECT: Sale of Property for Outstanding Rates LOCATION/ADDRESS: Lot 784 Freeman Drive, Bremer Bay

NAME OF APPLICANT: Shire of Jerramungup

FILE REFERENCE:

AUTHOR: Charmaine Solomon

DISCLOSURE OF ANY INTEREST: Nil

DATE OF REPORT: 12th October 2016

SUMMARY

This item requests permission from Council to move into the final stages of a property seizure and sale order and allow our solicitors to take possession of the property for rates which have been outstanding for longer than 3 years.

ATTACHMENT

CONFIDENTIAL Attachment – Legal advice and correspondence to 'Ratepayer'

BACKGROUND

- 1. The "Ratepayer" is the registered proprietor of Lot 784 Freeman Drive, Bremer Bay. As of 12th October 2016 he owes the Shire the sum of \$10,382.64 being unpaid rates, service charges, interest, fire infringements and legal costs.
- 2. The 'Ratepayer's' last payment was made in June 2011 which settled that year's rates.
- 3. Since that period no further payments have been made on the account and final demands have been issued on the account in 2012. One final demand was sent and signed for by registered post on 18th May 2012.
- 4. In accordance with Council Finance Policy No 2 the matter has been referred to Council's Debt Recovery Service CS Legal to pursue in accordance with relevant law and court processes.
- 5. The Shire commenced proceedings against the "Ratepayer" in the Magistrates Court of Western Australia on 7th June 2013 and default judgment was entered by the Court on 30th April 2014 in the sum of \$1,825.41 ("**Judgment Debt**")
- 6. The Shire attempted to enforce the Judgment Debt under the *Civil Judgments Enforcement Act 2004* (WA) by:
 - a) a Means Inquiry Summons issued 30th April 2014; and
 - b) a Property (Seizure and Sale) Order from 26th November 2014 which was extended and continued until 9th February 2016.
- 7. To provide a greater degree of control over the sale process it is recommended that the Shire sell the Property under the provisions of the *Local Government Act 1995 (WA)* as the rates and service charges have been outstanding for a period exceeding three (3) years.
- 8. If the Property does not sell at auction or by private treaty within one (1) year of the auction, the Shire may transfer the Property to the Shire or to the State of Western Australia.

CONSULTATION

CS Legal Ratepayer

COMMENT

On the 1st December 2015, the Chief Executive Officer provided the 'Ratepayer' with a payment plan option on the proviso that the Shire received a \$1,000 payment by the 2nd December 2015. The 'Ratepayer' agreed to the payment plan however no payment was ever received.

On the 18th April 2016 the Shire sent correspondence to the 'Ratepayer' advising that if the outstanding amount was not settled within 10 days from the date of letter, Council will continue with legal action. No response was received.

The property is currently being advertised for sale by the owner however this has been the case for some time suggesting that the asking price is in excess of the market value.

To exercise a greater degree of control and process over the sale process it is recommended that Council pass a resolution resolving to exercise its power of sale as recovery attempts through the Court have occurred within the past three (3) years but have not been successful. For clarity and to meet requirements under the Local Government Act 1995 and associated regulations CS Legal have suggested the matter be resolved by Council stating the reasons for decision as part of the resolution.

STATUTORY REQUIREMENTS

6.55. Recovery of rates and service charges

- (1) Subject to subsection (2) and the Rates and Charges (Rebates and Deferments) Act 1992 rates and service charges on land are recoverable by a local government from —

 (i)the owner at the time of the compilation of the rate record; or (ii)a person who whilst the rates or service charges are unpaid becomes the owner of the land.
- (2) A person who, by virtue of an Act relating to bankruptcy or insolvency or to the winding up of companies, has become the owner of land in the capacity of a trustee or liquidator, is not on that account personally liable to pay, out of the person's own money, rates or service charges which are already due on, or become due on that land while that person is the owner in that capacity.

6.56. Rates or service charges recoverable in court

(1) If a rate or service charge remains unpaid after it becomes due and payable, the local government may recover it, as well as the costs of proceedings, if any, for that recovery, in a court of competent jurisdiction. (2) Rates or service charges due by the same person to the local government may be included in one writ, summons, or other process. [Section 6.56 amended by No. 84 of 2004 s. 80.]

6.64. Actions to be taken

- (1) If any rates or service charges which are due to a local government in respect of any rateable land have been unpaid for at least 3 years the local government may, in accordance with the appropriate provisions of this Subdivision take possession of the land and hold the land as against a person having an estate or interest in the land and
 - (a) from time to time lease the land;
 - (b) sell the land;
 - (c) cause the land to be transferred to the Crown; or
 - (d) cause the land to be transferred to itself.
- (2) On taking possession of any land under this section, the local government is to give to the owner of the land such notification as is prescribed and then to affix on a conspicuous part of the land a notice, in the form or substantially in the form prescribed.
- (3) Where payment of rates or service charges imposed in respect of any land is in arrears the local government has an interest in the land in respect of which it may lodge a caveat to preclude dealings in respect of the land, and may withdraw caveats so lodged by it.

6.68. Exercise of power to sell land

- (1) Subject to subsection (2), a local government is not to exercise its power under section 6.64(1)(b) (in this Subdivision and Schedule 6.3 referred to as the "power of sale") in relation to any land unless, within the period of 3 years prior to the exercise of the power of sale, the local government has at least once attempted under section 6.56 to recover money due to it.
- (2) A local government is not required to attempt under section 6.56 to recover money due to it before exercising the power of sale where the local government has a reasonable belief that the cost of the proceedings under that section will equal or exceed the value of the land.
- (3) Schedule 6.3 has effect in relation to the exercise of the power of sale.

6.69. Right to pay rates, service charges and costs, and stay proceedings

- (1) Up to 7 days prior to the time of the actual sale of any land for non-payment of rates or service charges a person having an estate or interest in the land may pay the rates or service charges and the costs and expenses incurred to that time in proceedings relating to the proposed sale.
- (2) At any time after the 7 days referred to in subsection (1) but prior to the time of the actual sale of any land the local government may, upon such terms and conditions as are agreed between the parties, accept payment of the outstanding rates or service charges.
- (3) On payment being made under subsection (1) or (2) the proceedings relating to the proposed sale are stayed and the local government is required to make such notifications and take such measures as are

prescribed in relation to the payment and the cancellation of the proposed sale.

6.71. Power to transfer land to Crown or to local government

- (1) If under this Subdivision land is offered for sale but at the expiration of 12 months a contract for the sale of the land has not been entered into by the local government, it may by transfer, where the land is subject to the provisions of the Transfer of Land Act 1893, and by deed, where the land is not subject to the provisions of that Act, transfer or convey the estate in fee simple in the land to
 - (a) the Crown in right of the State; or
 - (b) the local government.
- (2) When a local government exercises the power referred to in subsection (1)(a) in relation to any land all encumbrances affecting the land are, by virtue of this section of no further force or effect against that land and the Registrar of Titles or the Registrar of Deeds, as the case requires, is to give effect to this section.
- (3) When exercising the power referred to in subsection (1)(b) the local government is required to pay the sum secured by, or payable under, a mortgage, lease, tenancy, encumbrance or charge in favour of the Crown in right of the State or a department, agency, or instrumentality of the Crown in right of the State.
- (4) Schedule 6.3 has effect in relation to the exercise of the power referred to in subsection (1).

Schedule 6.3 Provisions relating to sale or transfer of land where rates or service charges are unpaid

1. Conditions for exercise of power of sale of land

- (1) A local government is not to exercise the power of sale until it has caused notice requiring payment of the rates or service charges owing respect of the land
 - (a) to be served on the owner of the land by being given to him or her or by being sent by certified mail to the address, if any, appearing in a register kept under the Transfer of Land Act 1893 or in a memorial or record kept under the Registration of Deeds Act 1856 relating to the land or by being advertised under subclause (3);
 - (b) to be served on such other persons as appear by the records which relate to estates and interests in land to have an estate or interest in the land, by being given to, or by being sent by certified mail to, each of them at their address, if any, appearing in the record, or by being so advertised; and
 - (c) to be posted on the official notice board of the local government for not less than 35 days.
- (2) The local government is to cause the notice requiring payment
 - (a) to be in writing and be dated and signed by the CEO;
 - (b) to specify the land in respect of which the rates or service charges are owing;

- (c) to specify the total amounts owing in respect of rates or service charges of which payment is required;
- (d) to include a statement that in default of payment of the amounts specified in the notice, the land will be offered for sale by public auction after the expiration of 3 months from the date of the notice at a time appointed by the local government; and
- (e) to be in, or substantially in, the form prescribed unless subclause (3) applies.
- (3) If in the case of a person required by this clause to be served, no sufficient address appears in a register kept under the Transfer of Land Act 1893 or in a memorial or record kept under the Registration of Deeds Act 1856, the local government is to cause the notice requiring payment in, or substantially in, the prescribed form to be served on that person by local public notice and may include in that notice land belonging to more than one owner.
- (4) The local government is to appoint a time not less than 3 months and not more than 12 months from the service of the notices required by this clause as the time at which the land may be offered for sale by public auction.

2. Advertisement for sale

- (1) The local government is to give Statewide public notice of the sale
 - (a) in, or substantially in, the prescribed form; and
 - (b) by such other means, if any, as the local government considers is necessary or desirable.
- (2) In the Statewide public notice the local government
 - (a) may include land owned by more than one owner; and
 - (b) is to so describe the land and improvements, if any, on the land, as to identify the land and to convey to persons likely to be interested in the sale the condition of the land and improvements.
- (3) The local government is to deliver a memorial of the Statewide public notice to the Registrar of Titles or to the Registrar of Deeds, as the case requires, who is to register the memorial and endorse or note the title and land register or record, in respect of each piece of land comprised in the memorial.
- (4) When the memorial is registered the Registrar of Titles, or the Registrar of Deeds, as the case requires, is prohibited from registering and from accepting for registration an instrument affecting the land without the consent of the local government, until the land ceases under section 6.69 or clause 7 to be bound by this subclause but that Local Government Act 1995, Schedule 6.3 Provisions relating to sale or transfer of land where rates or service charges unpaid cl. 3 page 352 Consolidation 3l prohibition does not extend beyond 12 months from the day on which the memorial is so delivered.

STRATEGIC IMPLICATIONS

This item relates to the following component from the Shire of Jerramungup Community Plan 2016 - 2026;

Aspiration 2.5: To provide strong civic leadership and governance systems that are open and transparent and ethical.

FINANCIAL IMPLICATIONS

Council will continue to incur collection costs associated with this property until the matter is resolved. The costs incurred will be recouped through the sale process.

The collection of outstanding rates is important to maintaining an adequate cash flow for Council operations.

POLICY IMPLICATIONS

FINANCE POLICY 2 Rates and Accounts Collection

1.1 Policy Purpose

The purpose of this policy is to provide Council staff with guidelines for the collection of outstanding debts owed to Council.

1.2 Policy Objectives

- To provide consistency and equal treatment in the collection of outstanding rates and sundry debtors.
- To provide the community with information on how Council staff are instructed to collect outstanding rates and sundry debtors.
- To formalise the process for entering into a payment arrangement to pay off outstanding debts owing to Council.

2.1 Policy

It is Council policy that the following procedure shall apply for the collection of unpaid debts:

UNPAID AND OVERDUE RATES

- 1. Where rates remain outstanding 14 days after the due date shown on the Rate Notice, and the ratepayer has NOT elected to pay by the 2 or 4 installment option, a Final Notice shall be issued requesting full payment within 14 days.
- 2. Rates remaining unpaid after the expiry date shown on the Final Notice will result in a Letter of Demand sent to the ratepayer.
- **3.** Where payment still remains outstanding despite the issue of a Letter of Demand and the ratepayer has not entered into a payment arrangement a General Procedure Claim will be issued for recovery.
- **4.** Where a claim has been issued and served and remains unsatisfied, action will be taken to pursue that Claim by whatever means, through Council's solicitors or collection agency as the case may be, to secure payment of the debt.
- **5.** Following the issue of a Claim and addition of legal costs, a reasonable offer to enter into a payment agreement, will not be refused.
- **6.** Legal proceedings will continue until payment of rates imposed is secured. This includes the issue of a Property Seizure and Sale Order (PSSO) against goods AND land if necessary.

- **7.** If a Property Seizure and Sale Order against land is proposed to collect outstanding rates due on a property where the owner resides, approval of Council shall be obtained before the PSSO is lodged.
- **8.** PSSOs against land will be used to collect outstanding amounts in respect to investment properties without a requirement that these be referred to Council.
- **9.** In cases where the owner of a leased or rented property on which rates are outstanding cannot be located, or refuses to settle rates owed, notice will be served on the lessee under the provisions of section 6.60 of the Local Government Act 1995, requiring the lessee to pay to Council the rent due under the lease/tenancy agreement as it becomes due, until the amount in arrears has been fully paid.

VOTING REQUIREMENTS

Simple Majority

RECOMMENDATION

That Council:

- **1.** Note that the rates it has imposed on the property identified as Lot 784 Freeman Drive, Bremer Bay, have been unpaid for at least three years.
- 2. Note that the Shire and its debt collection agents have made several attempts to enforce the debt which constitutes "at least once attempted under section 6.56 to recover money due to it" for the purposes of section 6.68(1) of the Local Government Act.
- **3.** Resolves to exercise its power of sale under section 6.64(1)(b) and Schedule 6.3 of the Local Government Act in relation to the Property in order to recover the outstanding rates owing in respect to the Property.

OC161007 Moved Cr Leenhouwers / Seconded Cr Iffla

That Council:

- 1. Note that the rates it has imposed on the property identified as Lot 784 Freeman Drive, Bremer Bay, have been unpaid for at least three years.
- 2. Note that the Shire and its debt collection agents have made several attempts to enforce the debt which constitutes "at least once attempted under section 6.56 to recover money due to it" for the purposes of section 6.68(1) of the Local Government Act.
- 3. Resolves to exercise its power of sale under section 6.64(1)(b) and Schedule 6.3 of the Local Government Act in relation to the Property in order to recover the outstanding rates owing in respect to the Property.

Carried 6-0

SUBMISSION TO: Administration

AGENDA REFERENCE: 10.4.3

SUBJECT: Jerramungup Bush Fire Advisory

Committee

LOCATION/ADDRESS: N/A
NAME OF APPLICANT: N/A

FILE REFERENCE:

AUTHOR: Ashley Peczka

DISCLOSURE OF ANY INTEREST: Nil

DATE OF REPORT: 12th October 2016

ATTACHMENT

Attachment 10.4.3(a) - BFAC September 2016 Meeting Minutes

Attachment 10.4.3(b) - BFAC Attachments

VOTING REQUIREMENTS

Simple Majority

RECOMMENDATION

That the minutes of the Jerramungup Bush Fire Advisory Committee meeting held on Thursday 22nd September 2016 be received (copy of minutes are included in the attachments) and the following recommendation be adopted;

- 1. That the following appointments for the Shire of Jerramungup be gazetted; FIRE CONTROL OFFICER (in addition to 2016/17 FCO listings)
 - Mr Bryan Hunter*
 - Ms Melanie Haymont*
 - Mr Mark Spinks#
 - (*) indicates powers to be restricted to Permit Issuing Officers only
 - (#) replacing current FCO Martin Brooks as Jacup 5
- The Shire of Jerramungup endorses the use of Vehicle Identifier Stickers for all Fire Control Officer Vehicles and Shire Vehicles utilized on a fire ground as a form of formal notification to get pass vehicle control points (road closures) established during course of any fire.

OC161008 Moved Cr Leenhouwers / Seconded Cr Iffla

That the minutes of the Jerramungup Bush Fire Advisory Committee meeting held on Thursday 22nd September 2016 be received (copy of minutes are included in the attachments) and the following recommendation be adopted;

- 1. That the following appointments for the Shire of Jerramungup be gazetted; FIRE CONTROL OFFICER (in addition to 2016/17 FCO listings)
 - Mr Bryan Hunter*
 - Ms Melanie Haymont*
 - Mr Mark Spinks#
 - (*) indicates powers to be restricted to Permit Issuing Officers only
 - (#) replacing current FCO Martin Brooks as Jacup 5
- 2. The Shire of Jerramungup endorses the use of Vehicle Identifier Stickers for all Fire Control Officer Vehicles and Shire Vehicles utilized on a fire ground as a form of formal notification to get pass vehicle control points (road closures) established during course of any fire.

Carried 6-0

SUBMISSION TO: Administration

AGENDA REFERENCE: 10.4.4

SUBJECT: Bremer Bay Community Development

Committee Meeting Minutes

LOCATION/ADDRESS: Shire of Jerramungup

NAME OF APPLICANT: N/A FILE REFERENCE: Nil

AUTHOR: Elizabeth Hyde

DISCLOSURE OF ANY INTEREST: Nil

DATE OF REPORT: 12th October 2016

ATTACHMENT

Attachment 10.4.4 - BBCDC October 2016 Meeting Minutes and attachment

VOTING REQUIREMENTS

Simple Majority

RECOMMENDATION

That the Minutes of the Bremer Bay Community Development Committee held on Friday 7th October 2016 (copy contained within agenda attachments) be received and the following recommendation be adopted;

- 1. The Committee resolved the following meeting dates for 2017;
 - Friday 3rd February 2017 commencing at 9.45am
 - Friday 5th May 2017 commencing at 9.45am
 - Friday 7th July 2017 commencing at 9.45am
 - Friday 6th October 2017 commencing at 9.45am

OC161009 Moved Cr Daniel / Seconded Cr bailey

That the Minutes of the Bremer Bay Community Development Committee held on Friday 7th October 2016 (copy contained within agenda attachments) be received and the following recommendation be adopted;

- 1. The Committee resolved the following meeting dates for 2017;
 - Friday 3rd February 2017 commencing at 9.45am
 - Friday 5th May 2017 commencing at 9.45am
 - Friday 7th July 2017 commencing at 9.45am
 - Friday 6th October 2017 commencing at 9.45am

Carried 7-0

SUBMISSION TO: Administration

AGENDA REFERENCE: 10.4.5

SUBJECT: Council Committees

LOCATION/ADDRESS:

NAME OF APPLICANT: Shire of Jerramungup

FILE REFERENCE:

AUTHOR: Elizabeth Hyde

DISCLOSURE OF ANY INTEREST: Nil

DATE OF REPORT: 4th October 2016

SUMMARY

This report addresses Council's review of Committee appointments. Included in this report is a current listing of Council Committees.

ATTACHMENT

Nil

BACKGROUND

At the Ordinary Meeting of Council held April 2016, Council approved the following change to the current CEO Appointment and Review Committee;

<u>Committee</u> <u>Name</u>	<u>Membersh</u> <u>ip</u>	<u>Term</u>	<u>Purpose</u>	Nominated Councillors	<u>Powers</u>
CEO Review Committee	Shire President, Deputy Shire President, 1 other Councillor	2 years with terms of office being aligned with Local Governme nt Councillor elections.	To undertake periodic review meetings with the incumbent CEO and prepare reports and recommendations for Council on the CEO's performance and contract terms.	Cr Lester, Cr Iffla, Cr Leenhouwers, Cr Trevaskis	Nil, the committee will make recommendations to Council. The Shire President may, at his/her option, engage a consultant or employee of the Local Government to assist in any relevant processes to the extent provided for in the annual budget.

The current listing of Council committees and Councillor Delegates is listed below;

Council Committees appointed October 2015:

Committee	Membership	<u>Term</u>	Purpose	Nominated Councillors	<u>Powers</u>
CEO Appointment and Review Committee	All Councillors	2 years with terms of office being aligned with Local Government Councillor	To conduct the recruitment process and periodic reviews.	All Councillors	Nil, the committee will make recommendations to Council. The Shire President

		elections.			may, at his/her option, engage a consultant to assist in any relevant processes to the extent provided for in the annual budget.
Audit Committee	All members of Council	2 years with terms of office being aligned with Local Government Councillor elections.	To receive audit reports and meet annually with Council's auditors.	All Councillors	Nil, Makes recommendations to Council on the appointment of auditors and matters raised during audits.
Bremer Bay Community Development Committee	Two Councillors and one Proxy. Two member representativ es from each community organisation	Two years with terms of office being aligned with Local Government Councillor elections. All non Councillor members of the committee membership is ongoing once Council has accepted their nomination until the organisation they represent advises otherwise or until Council disbands this committee which ever is the sooner.	To advise Council on issues of development within Bremer Bay	Delegate 1) Cr Lester Delegate 2) Cr Iffla Proxy) Any other Councillor	Nil, the committee will make recommendations to Council.

Organisation/Committee	Delegate Positions	Nominated Councillors
Regional Road Group	Two Councillors and one Proxy	Delegate 1: Cr Lester
		Delegate 2: Cr Parsons
		Proxy: or any other Councillor
Great Southern Zone of WALGA	Two Councillors and one Proxy	Delegate 1: Cr Daniel
		Delegate 2: Cr Lester
		Proxy: or any other Councillor
Bush Fire Advisory Committee	One Councillor and one Proxy	Delegate: Cr Bailey

		Proxy: Cr Parsons or any other Councillor
Fitzgerald Biosphere Group	One Councillor and one Proxy	Delegate: Cr Parsons
		Proxy: Cr Bailey or any other Councillor
Regional Recreation Advisory Committee	One Councillor and one Proxy	Delegate: Cr Leenhouwers
Committee		Proxy: Cr Daniel or any other Councillor
South Coast Management Group	Two Councillors and one Proxy	Delegate 1: Cr Daniel
		Delegate 2: Cr Iffla
		Proxy: or any other Councillor
Jerramungup VES Unit Management Committee	One Councillor and one Proxy	Delegate: Cr Bailey
Management Committee		Proxy: Cr Parsons or any other Councillor
Bremer Bay VES Unit Management Committee	One Councillor and one Proxy	Delegate: Cr Leenhouwers
Management Committee		Proxy: Cr Iffla or any other Councillor
Development Assessment Panel	Two Councillor and one Proxy	Delegate 1: Cr Lester
		Delegate 2: Cr Iffla
		Proxy: Cr Trevaskis
		Proxy: Cr Leenhouwers
Fitzgerald River National Park Advisory Group	One Councillor and one Proxy	Delegate: Cr Trevaskis
, and a state of the state of t		Proxy: or any other Councillor
Local Emergency Management Committee	One Councillor and one Proxy	Delegate: Cr Lester
Committee		Proxy: Cr Iffla or any other Councillor

CONSULTATION

Current Committee Delegates Listing

COMMENT

The functions of Local Emergency Management Committees are [s. 39 of the Emergency Management Act 2005]:

- a) to advise and assist the local government in ensuring that local emergency management arrangements are established for its district;
- b) to liaise with public authorities and other persons in the development, review and testing of local emergency management arrangements; and
- c) to carry out other emergency management activities as directed by the SEMC or prescribed by the regulations.

It is a function of a local government —

- a) to ensure that effective local emergency management arrangements are prepared and maintained for its district;
- b) to manage recovery following an emergency affecting the community in its district; and
- c) to perform other functions given to the local government.

Council is required to elect a representative to the Local Emergency Management Committee. Appointments on Council Committees have been left open in the recommendation for the Council to resolve.

STATUTORY REQUIREMENTS

The following sections of the Local Government Act have application:

5.8. Establishment of committees

A local government may establish* committees of 3 or more persons to assist the council and to exercise the powers and discharge the duties of the local government that can be delegated to committees.

* Absolute majority required.

5.9. Types of committees

(1) In this section —

other person means a person who is not a council member or an employee.

- (2) A committee is to comprise
 - a) council members only;
 - b) council members and employees;
 - c) council members, employees and other persons:
 - d) council members and other persons;
 - e) employees and other persons; or
 - f) other persons only.

5.10. Appointment of committee members

- (1) A committee is to have as its members
 - a) persons appointed* by the local government to be members of the committee (other than those referred to in paragraph (b)); and
 - b) persons who are appointed to be members of the committee under subsection (4) or (5).
 - *Absolute majority required.
- (2) At any given time each council member is entitled to be a member of at least one committee referred to in section 5.9(2)(a) or (b) and if a council member nominates himself or herself to be a member of such a committee or committees, the local government is to include that council member in the persons appointed under subsection (1)(a) to at least one of those committees as the local government decides.
- (3) Section 52 of the *Interpretation Act 1984* applies to appointments of committee members other than those appointed under subsection (4) or (5) but any power exercised under section 52(1) of that Act can only be exercised on the decision of an absolute majority of the local government.
- (4) If at a meeting of the council a local government is to make an appointment to a committee that has or could have a council member as a member and the mayor or president informs the local government of his or her wish to be a member of the committee, the local government is to appoint the mayor or president to be a member of the committee.
- (5) If at a meeting of the council a local government is to make an appointment to a committee that has or will have an employee as a member and the CEO informs the local government of his or her wish
 - a) to be a member of the committee; or
 - b) that a representative of the CEO be a member of the committee, the local government is to appoint the CEO or the CEO's representative, as the case may be, to be a member of the committee.

5.11. Tenure of committee membership

- (1) Where a person is appointed as a member of a committee under section 5.10(4) or (5), the person's membership of the committee continues until
 - a) the person no longer holds the office by virtue of which the person became a member, or is no longer the CEO, or the CEO's representative, as the case may be;
 - b) the person resigns from membership of the committee:
 - c) the committee is disbanded: or
 - d) the next ordinary elections day, whichever happens first.
- (2) Where a person is appointed as a member of a committee other than under section 5.10(4) or (5), the person's membership of the committee continues until
 - a) the term of the person's appointment as a committee member expires;

- b) the local government removes the person from the office of committee member or the office of committee member otherwise becomes vacant;
- c) the committee is disbanded; or
- d) the next ordinary elections day, whichever happens first.

STRATEGIC IMPLICATIONS

Nil

FINANCIAL IMPLICATIONS

Nil

POLICY IMPLICATIONS

Nil

VOTING REQUIREMENTS

Absolute Majority

RECOMMENDATION

That Council resolve to make the following appointments to Council and community committees;

Committee	<u>Membership</u>	Term	<u>Purpose</u>	Nominated Councillors	<u>Powers</u>
CEO Review Committee	Shire President, Deputy Shire President, 1 other Councillor	2 years with terms of office being aligned with Local Government Councillor elections.	To undertake periodic review meetings with the incumbent CEO and prepare reports and recommendations for Council on the CEO's performance and contract terms.	Cr Lester, Cr Iffla, Delegate 1: Delegate 2:	Nil, the committee will make recommendations to Council. The Shire President may, at his/her option, engage a consultant to assist in any relevant processes to the extent provided for in the annual budget.
Audit Committee	All members of Council	2 years with terms of office being aligned with Local Government Councillor elections.	To receive audit reports and meet annually with Council's auditors.	All Councillors	Nil, Makes recommendations to Council on the appointment of auditors and matters raised during audits.
Bremer Bay Community	Two Councillors	Two years with terms of office	To advise Council on issues of	Delegate 1:	Nil, the committee will make

Development Committee	and one Proxy. Two member representativ es from each community organisation	being aligned with Local Government Councillor elections. All non Councillor members of the committee membership is ongoing once Council has accepted their nomination until the organisation they represent advises otherwise or until Council disbands this committee which	development within Bremer Bay	Delegate 2: Proxy: or any other Councillor	recommendations to Council.

Organisation/Committee	Delegate Positions	Nominated Councillors
Regional Road Group	Two Councillors and one Proxy	Delegate 1:
		Delegate 2:
		Proxy: or any other Councillor
Great Southern Zone of WALGA	Two Councillors and one Proxy	Delegate 1:
		Delegate 2:
		Proxy: or any other Councillor
Bush Fire Advisory Committee	One Councillor and one Proxy	Delegate:
		Proxy: or any other Councillor
Fitzgerald Biosphere Group	One Councillor and one Proxy	Delegate:
		Proxy: or any other Councillor
Regional Recreation Advisory Committee	One Councillor and one Proxy	Delegate:
Committee		Proxy: or any other Councillor
South Coast Management Group	Two Councillors and one Proxy	Delegate 1:
		Delegate 2:
		Proxy: or any other Councillor

Jerramungup VES Unit Management Committee	One Councillor and one Proxy	Delegate: Proxy: or any other Councillor
Bremer Bay VES Unit Management Committee	One Councillor and one Proxy	Proxy: or any other Councillor
Development Assessment Panel	Two Councillor and one Proxy	Delegate 1: Delegate 2: Proxy: Proxy:
Fitzgerald River National Park Advisory Group	One Councillor and one Proxy	Proxy: or any other Councillor
Local Emergency Management Committee	One Councillor and one Proxy	Proxy: or any other Councillor

OC161010 Moved Cr Parsons / Seconded Cr Leenhouwers

That Council resolve to make the following appointments to Council and community committees;

Committee	Membership	<u>Term</u>	<u>Purpose</u>	Nominated Councillors	<u>Powers</u>
CEO Review Committee	Shire President, Deputy Shire President, 1 other Councillor	2 years with terms of office being aligned with Local Government Councillor elections.	To undertake periodic review meetings with the incumbent CEO and prepare reports and recommendations for Council on the CEO's performance and contract terms.	Cr Lester, Cr Iffla, Delegate 1: Cr Leenhouwers, Delegate 2: Cr Trevaskis	Nil, the committee will make recommendations to Council. The Shire President may, at his/her option, engage a consultant to assist in any relevant processes to the extent provided for in the annual budget.
Audit Committee	All members of Council	2 years with terms of office being aligned with Local Government Councillor elections.	To receive audit reports and meet annually with Council's auditors.	All Councillors	Nil, Makes recommendations to Council on the appointment of auditors and matters raised during audits.
Bremer Bay	Two	Two years with	To advise Council	Delegate 1: Cr	Nil, the committee will

Community Development Committee	Councillors and one Proxy. Two member representativ es from each community organisation	terms of office being aligned with Local Government Councillor elections. All non Councillor members of the committee membership is ongoing once Council has accepted their nomination until the organisation they represent advises otherwise or until Council disbands this	on issues of development within Bremer Bay	Lester, Delegate 2: Cr Iffla, Proxy: any other Councillor	make recommendations to Council.
		disbands this committee which ever is the sooner.			

Organisation/Committee	Delegate Positions	Nominated Councillors
Regional Road Group	Two Councillors and one Proxy	Delegate 1: Cr Lester
		Delegate 2: Cr Parsons
		Proxy: any other Councillor
Great Southern Zone of WALGA	Two Councillors and one Proxy	Delegate 1: Cr Daniel
		Delegate 2: Cr Lester
		Proxy: any other Councillor
Bush Fire Advisory Committee	One Councillor and one Proxy	Delegate: Cr Bailey
		Proxy: Cr Parsons or any other Councillor
Fitzgerald Biosphere Group	One Councillor and one Proxy	Delegate: Cr Parsons
		Proxy: Cr Bailey or any other Councillor
Regional Recreation Advisory	One Councillor and one Proxy	Delegate: Cr Leenhouwers
Committee		Proxy: Cr Daniel or any other Councillor
South Coast Management Group	Two Councillors and one Proxy	Delegate 1: Cr Daniel
		Delegate 2: Cr Iffla
		Proxy: any other

		Councillor
Jerramungup VES Unit Management Committee	One Councillor and one Proxy	Delegate: Cr Bailey
Wanagement Committee		Proxy: Cr Parsons or any other Councillor
Bremer Bay VES Unit Management Committee	One Councillor and one Proxy	Delegate: Cr Leenhouwers
Management Committee		Proxy: Cr Iffla or any other Councillor
Development Assessment Panel	Two Councillor and one Proxy	Delegate 1: Cr Lester
		Delegate 2: Cr Iffla
		Proxy: Cr Trevaskis
		Proxy: Cr Leenhouwers
Fitzgerald River National Park	One Councillor and one Proxy	Delegate: Cr Trevaskis
Advisory Group		Proxy: any other Councillor
Local Emergency Management	One Councillor and one Proxy	Delegate: Cr Lester
Committee		Proxy: Cr Iffla or any other Councillor

Carried by Absolute Majority 6-0

COUNCILLOR REPORTS

11. COUNCILLOR REPORTS

Cr Parsons

Attended a FBG AGM

Cr Daniel

Attended a Best Practice Tour in Esperance Attended an FBG AGM

Cr Iffla

Attended a Best Practice Tour in Esperance Attended a BBCDC meeting Attended a dinner with local member Rick Wilson

Cr Bailey

Attended a Best Practice Tour in Esperance Attended a BFAC meeting

Cr Leenhouwers

Attended a Best Practice Tour in Esperance

Cr Lester

Attended a Best Practice Tour in Esperance Attended a BBCDC meeting Attended a skate park design workshop in Bremer Bay

12. <u>NEW BUSINESS OF AN URGENT NATURE INTRODUCED BY LEAVE OF THE PRESIDING MEMBER</u>

12.1 From Officers

Nil

12.2 From Elected Members

Cr Leenhouwers queried the progress on the Shire's housing application with Great Southern Development Commission (GSDC).

Mr Bailey advised that the Shire is working with the GSDC in support of the Great Southern Housing Initiative (GSHI), if funding becomes available it will deliver independent living accommodation across the central and upper Great Southern.

Cr Bailey noted that he recently attended a CBH meeting in Perth and informed the elected group that we need to be forward planning and align the Shire's road programme around the identified CBH bins flagged for closure.

Cr Parsons raised his concerns of the recent announcement surrounding the possible privatisation of Western Power and the effects that this could have on our community in the future.

13. <u>NEXT MEETING/S</u>

Ordinary Meeting – to be held Wednesday 16th November 2016 commencing 8:30am at the Council Chambers, Jerramungup.

14. CLOSURE

The President declared the meeting closed at 9:38am.

I confirm these Minutes to be a true and accurate	record of the proceedings of the Council.
Signed:(Shire President)	Dated: